

80 Series Parts Manual



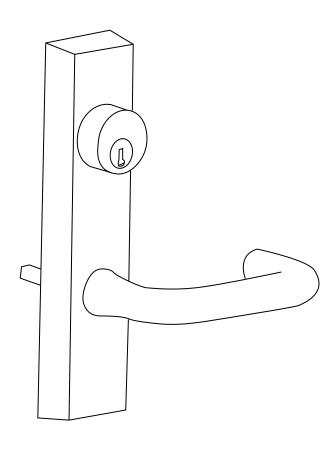
Table of Contents



700 Series ET Control	4-34
80 Series Chassis Assemblies	35-54
900 Series Mortise Locks	55-67

Function			Exit Devices		
	8300	AD8400 MD8400	8500	AD8600 MD8600 WD8600	SP8600 ² PP8600 ² PR8600 ²
04	704	_	704	_	_
04	744¹	-	744¹	-	_
06	_	706-4	_	706-4	706-6
06	_	746-4 ¹	_	746-4 ¹	746-6¹
10	710	710-4	710	710-4	710-6
10	740¹	740-4 ¹	740¹	740-4 ¹	740-6¹
10	713	713-4	713-8	713-4	713-6
13	743¹	743-4 ¹	743-8 ¹	743-4 ¹	743-6¹
15	715	715-4	715-8	715-4	715-6
16	_	_	_	_	_
73	_	773-4	773-8	773-4	773-6
74	_	774-4	774-8	774-4	774-6
75	775	_	_	_	_
76	776	_	_	_	
77					
78	_	_	_	_	_

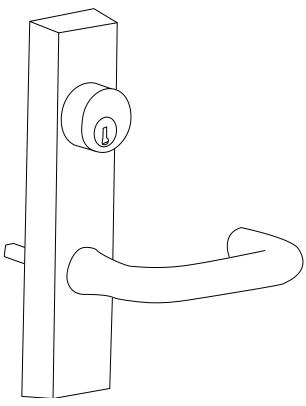
- 1. 740, 743, 744 & 746 are freewheeling levers
- 2. Designates discontinued products





Function		Exit Devices						
	LS8600 LP8600 LR8600	8700 FM8700 HC48700 HC8700	NB8700	SP8700 ² PP8700 ² PR8700 ²	8800	8888 HC8800	8900	
0.4	_	_	_	_	704	704	704	
04	_	_	_	_	744¹	744¹	744¹	
00	706-6	706	706-8	706-8	706-8	706-8	_	
06	746-6¹	746¹	746-8	746-8 ¹	746-8 ¹	746-8 ¹	_	
40	710-6	710	710	710	710	710	710	
10	740-6¹	740¹	740	740¹	740¹	740¹	740¹	
40	713-6	713	_	713-8	713-8	713-8	713	
13	743-6¹	743¹	743-8 ¹	743-8 ¹	743-8 ¹	743-8 ¹	743¹	
15	715-6	715	715-8	715-8	715-8	715-8	715	
16	_	_	_	_	716	_	716	
73	773-6	773	773-8	773-8	_	_	_	
74	774-6	774	774-8	774-8	_	_	_	
75	_	_	_		775-8	775-8	775	
76	_	_	_	_	776-8	776-8	776	
77	_	_	_	_	777-8	777-8	777	
78		_			778-8	778-8	778	

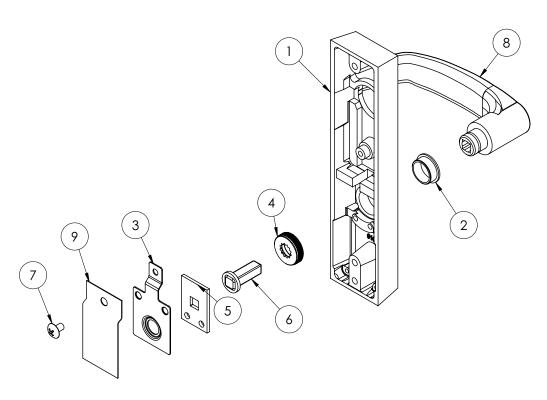
- 1. 740, 743, 744 & 746 are freewheeling levers
- 2. Designates discontinued products



A8231 5/

Item	Part No.	Description	Qty	Sellable
4	97-0427	ET Case (704)	1	No
l	97-0429	ET Case (710)	1	No
2	97-0477	Bushing Insert	1	Yes
3	68-1393	Retaining Plate	1	Yes
4	97-0760	Cap Nut	1	Yes
5	97-0522	Hub Plate (704/710)	1	Yes
6	97-0573	Spindle (704/710)	1	Yes
7	01-1183	Cr-Thms #10-32 X 5/16"	1	Yes
8	1	Lever Handle ^{1,2}	1	Yes
9	A6407	Information Tag	1	No
	01-4451	Thru Bolt #1/4-20 X 2 3/8" (1 3/4" Door)	2	Yes
Not Shown	01-4372	Thru Bolt #1/4-20 X 2 5/8" (2" Door)	2	Yes
GHOWIT	01-4373	Thru Bolt #1/4-20 X 2 7/8" (2 1/4" Door)	2	Yes

- 1. Specify finish
- 2. Specify lever design by hand



A8231 5/17

Item	Part No.	Description	Qty	Sellable
1	97-0428	ET Case	1	No
2	97-0477	Bushing Insert	1	Yes
3	68-1393	Retaining Plate	1	Yes
4	97-0760	Cap Nut	1	Yes
5	01-1183	Cr-Thms #10-32 X 5/16"	1	Yes
6	_	Lever Handle ^{1,3}	1	Yes
	_	Cylinder Assembly ^{1,2}	1	Yes
Not Shown	97-0350	Collar ¹	1	Yes
SHOWII	13-0180	Cylinder Nut	1	Yes
7	97-0355	Locking Slide (706) (607-2)	1	Yes
7	97-0356	Locking Slide (713) (607-1)	1	Yes
8	01-4507	1/8" X 1/2" Double Ended Groove Pin	2	No
9	97-0528	Hub Plate (Std)	1	Yes
10	97-0557	Fusible Link	1	Yes
11	97-0571	Locking Slide Spring	1	Yes
12	01-1182	Cr-Chms #10-32 X 19/64"	1	Yes
13	97-0425	Hub Spring (Std)	1	Yes
14	97-0558	Slide Support	1	No
15	97-0563	Spring Support	1	No
16	97-0564	Return Spring	1	No
	97-0549	Spindle (1 3/4" Door) (730-1)	1	Yes
17	97-0550	Spindle (2" Door) (730-2)	1	Yes
	97-0551	Spindle (2 1/4" Door) (730-3)	1	Yes
	01-4451	Thru Bolt #1/4-20 X 2 3/8" (1 3/4" Door)	2	Yes
Not Shown	01-4372	Thru Bolt #1/4-20 X 2 5/8" (2" Door)	2	Yes
SHOWII	01-4373	Thru Bolt #1/4-20 X 2 7/8" (2 1/4" Door)	2	Yes

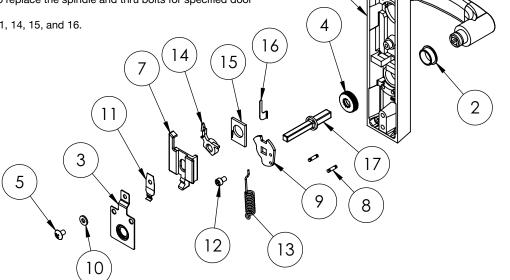
1. Specify finish

2. Specify #41 cylinder by keying requirements

3. Specify lever design by hand

Note: 730 kit includes items required to replace the spindle and thru bolts for specified door

Note: 607 kit includes items 5, 7, 10, 11, 14, 15, and 16.

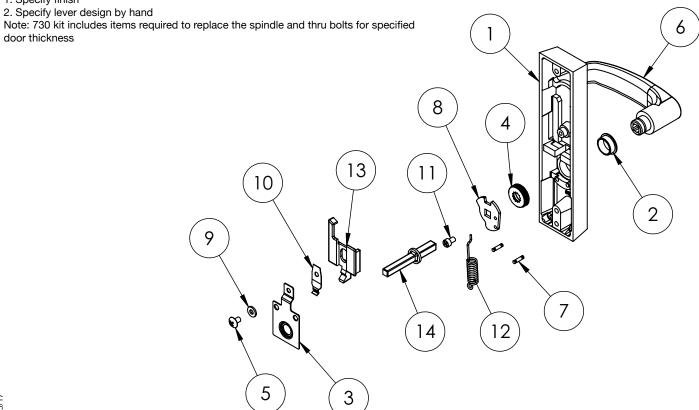


The warranty on SARGENT® products becomes void if the product is modified in any way, regardless of whether the modification causes or contributes to any alleged defect. If a SARGENT product is modified it may no longer meet industry certification and quality control standards applicable to the original product and is no longer a genuine SARGENT product.

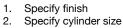
7

Item	Part No.	Description	Qty	Sellable
1	97-0429	ET Case	1	No
2	97-0477	Bushing Insert	1	Yes
3	68-1393	Retaining Plate	1	Yes
4	97-0760	Cap Nut	1	Yes
5	01-1183	Cr-Thms #10-32 X 5/16"	1	Yes
6	ı	Lever Handle ^{1,2}	1	Yes
7	01-4507	1/8 X 1/2 Double Ended Groove Pin	2	No
8	97-0528	Hub Plate (Std)	1	Yes
9	97-0557	Fusible Link	1	Yes
10	97-0571	Locking Slide Spring	1	Yes
11	01-1182	Cr-Chms #10-32 X 19/64"	1	Yes
12	97-0425	Hub Spring (Std)	1	Yes
13	97-0356	Locking Slide (713)	1	Yes
	730-1	Spindle Retrofit Kit (1 3/4" Door)	1	Yes
14	730-2	Spindle Retrofit Kit (2" Door)	1	Yes
	730-3	Spindle Retrofit Kit (2 1/4" Door)	1	Yes
	01-4451	Thru Bolt #1/4-20 X 2 3/8" (1 3/4" Door)	2	Yes
Not Shown	01-4372	Thru Bolt #1/4-20 X 2 5/8" (2" Door)	2	Yes
GIIOWII	01-4373	Thru Bolt #1/4-20 X 2 7/8" (2 1/4" Door)	2	Yes

1. Specify finish



Item	Part No.	Description	Qty	Sellable
1	97-0427	ET Case	1	No
2	97-0477	Bushing Insert	1	Yes
3	68-1393	Retaining Plate	1	Yes
4	97-0760	Cap Nut	1	Yes
5	01-1183	Cr-Thms #10-32 X 5/16"	1	Yes
6	_	Lever Handle ^{1,3}	1	Yes
7	01-4507	1/8" X 1/2' Double Ended Groove Pin	2	No
8	97-0528	Hub Plate (Std)	1	Yes
9	97-0557	Fusible Link	1	Yes
10	97-0571	Locking Slide Spring	1	Yes
11	01-1182	Cr-Chms #10-32 X 19/64"	1	Yes
12	97-0425	Hub Spring (Std)	1	Yes
	_	Cylinder ^{1,2,2a}	1	Yes
	97-0350	Cylinder Collar ¹	1	Yes
	13-0180	Cylinder Nut	1	Yes
Not	13-0086	Backplate (8816 Only)	1	Yes
Shown	13-0074	Connecting Screw (8816 Only)	2	Yes
	13-0075	Connecting Screw (8816 Only) (2 1/2" Door And Over)	2	Yes
	13 97-0439	Locking Slide (716)	1	Yes
	97-0549	Spindle (1 3/4" Door) (730-1)	1	Yes
14	97-0550	Spindle (2" Door) (730-2)	1	Yes
	97-0551	Spindle (2 1/4" Door) (730-3)	1	Yes
	01-4451	Thru Bolt #1/4-20 X 2 3/8" (1 3/4" Door)	1	Yes
Not Shown	01-4372	Thru Bolt #1/4-20 X 2 5/8" (2" Door)	1	Yes
Chlowii	01-4373	Thru Bolt #1/4-20 X 2 7/8" (2 1/4" Door)	1	Yes

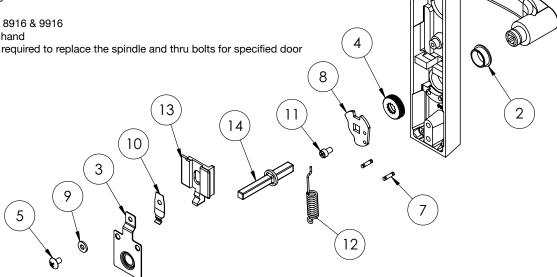


2a. By keying Requirements

2b. #34 Cylinder for 8816

#46 Mortise cylinder for 8916 & 9916

3. Specify lever design by hand Note: 730 kit includes items required to replace the spindle and thru bolts for specified door thickness



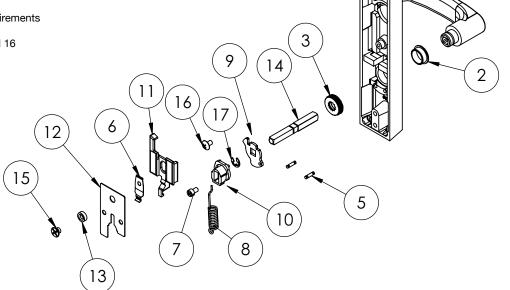
Item	Part No.	Description	Qty	Sellable
1	97-0428	ET Case	1	No
2	97-0477	Bushing Insert	1	Yes
3	97-0760	Cap Nut	1	Yes
4	-	Lever Handle ^{1,3}	1	Yes
5	01-4507	1/8" X 1/2" Double Ended Groove Pin	2	No
6	97-0347	Locking Slide Spring	1	Yes
7	01-1182	Cr-Chms #10-32 X 19/64"	1	Yes
	_	Cylinder ^{1,2}	1	Yes
Not	97-0350	Collar ¹	1	Yes
Shown	13-0180	Cylinder Nut	1	Yes
	97-0571	Locking Slide Spring		Yes
8	97-0425	Hub Spring (Std)	1	Yes
9	97-0478	Lower Hub Plate	1	Yes
10	97-0479	Spindle Lock	1	Yes
11	97-0475	Locking Slide (743)	1	Yes
12	97-0581	Retaining Plate	1	Yes
13	97-0582	Spacer	1	Yes
	97-3092	Spindle Assembly (1 3/4" Door)	1	Yes
14	97-3093	Spindle Assembly (2" Door)	1	Yes
	97-3094	Spindle Assembly (2 1/4" Door)	1	Yes
15	01-1479	Cr-Fhms #10-32 X 1/2"	1	Yes
16	01-1183	Ct-Thms #10-32 X 5/16"	1	Yes
17	97-0527	E Clip 0.312 Shaft	1	Yes
	01-4451	Thru Bolt #1/4-20 X 2 3/8" (1 3/4" Door)	2	Yes
Not Shown	01-4372	Thru Bolt #1/4-20 X 2 5/8" (2" Door)	2	Yes
GIIOWII	01-4373	Thru Bolt #1/4-20 X 2 7/8" (2 1/4" Door)	2	Yes



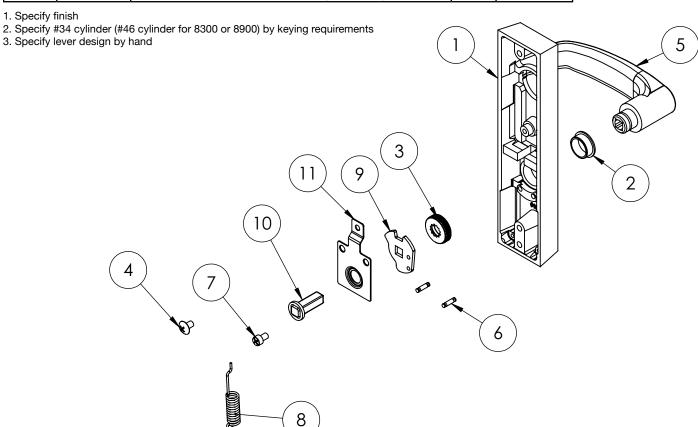
2. Specify #41 cylinder by keying requirements

3. Specify lever design by hand

Note: 607 kit includes items 6, 11, and 16

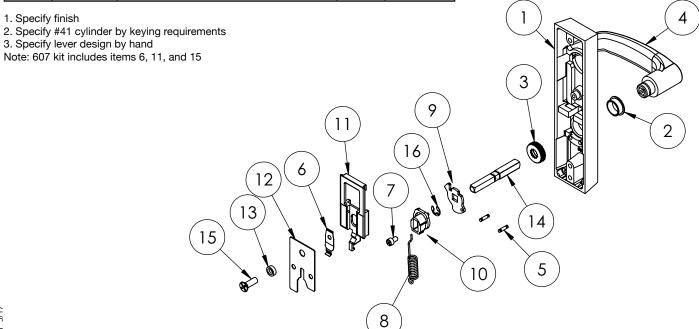


Item	Part No.	Description	Qty	Sellable
_	97-0429	ET Case (740)	1	No
1	97-0427	ET Case (744)	1	No
2	97-0477	Bushing Insert	1	Yes
3	97-0760	Cap Nut	1	Yes
4	01-1183	Cr-Thms #10-32 X 5/16"	1	Yes
5	_	Lever Handle ^{1,2}	1	Yes
6	01-4507	1/8 X 1/2 Double Ended Groove Pin	2	Yes
7	01-1182	Cr-Chms #10-32 X 19/64"	1	Yes
8	97-0425	Hub Spring (Std)	1	Yes
9	97-0528	Hub Plate	1	Yes
10	97-0573	Spindle	1	Yes
11	68-1393	Retaining Plate	1	Yes
	_	Rim Cylinder (744 Only) ^{1,2}	1	Yes
Not	13-0086	Backplate (744 Only)	1	Yes
Shown	13-0074	Connecting Screw (744 Only)	2	Yes
	13-0075	Connecting Screw (744 Only) (2 1/2" Door And Over)	2	Yes
	01-4451	Thru Bolt #1/4-20 X 2 3/8" (1 3/4" Door)	2	Yes
Not Shown	01-4372	Thru Bolt #1/4-20 X 2 5/8" (2" Door)	2	Yes
SHOWIT	01-4373	Thru Bolt #1/4-20 X 2 7/8" (2 1/4" Door)	2	Yes



The warranty on SARGENT® products becomes void if the product is modified in any way, regardless of whether the modification causes or contributes to any alleged defect. If a SARGENT product is modified it may no longer meet industry certification and

Item	Part No.	Description	Qty	Sellable
1	97-0428	ET Case	1	No
2	97-0477	Bushing Insert	1	Yes
3	97-0760	Cap Nut	1	Yes
4	_	Lever Handle ^{1,3}	1	Yes
5	01-4507	1/8 X 1/2 Double Ended Groove Pin	2	No
6	97-0347	Locking Slide Spring	1	Yes
7	01-1182	Cr-Chms #10-32 X 19/64"	1	Yes
	_	Cylinder ^{1,2}	1	Yes
Not	97-0350	Collar ¹	1	Yes
Shown	13-0180	Cylinder Nut	1	Yes
	97-0571	Locking Slide Spring W/ BI Dyk	1	Yes
8	97-0425	Hub Spring (Std)	1	Yes
9	97-0478	Lower Hub Plate	1	Yes
10	97-0479	Spindle Lock	1	Yes
11	97-0476	Locking Slide (746 Function)	1	Yes
12	97-0581	Retaining Plate	1	Yes
13	97-0582	Spacer	1	Yes
	97-3092	Spindle Assembly (1 3/4" Door)	1	Yes
14	97-3093	Spindle Assembly (2" Door)	1	Yes
	97-3094	Spindle Assembly (2 1/4" Door)	1	Yes
15	01-1183	Cr-Fhms #10-32 X 5/16"	1	Yes
16	97-0527	E Clip 0.312 Shaft	1	Yes
	01-4451	Thru Bolt #1/4-20 X 2 3/8" (1 3/4" Door)	2	Yes
Not Shown	01-4372	Thru Bolt #1/4-20 X 2 5/8" (2" Door)	2	Yes
SHOWII	01-4373	Thru Bolt #1/4-20 X 2 7/8" (2 1/4" Door)	2	Yes

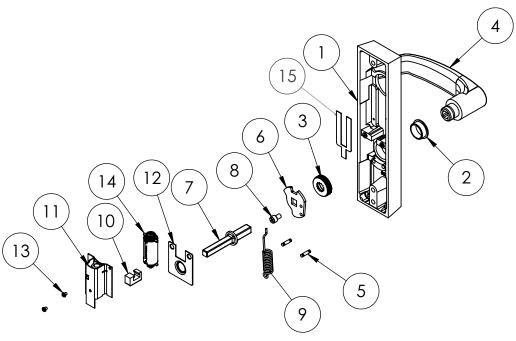


A8231 5/17



Item	Part No.	Description	Qty	Sellable
1	97-0574	ET Case	1	No
2	97-0477	Bushing Insert	1	Yes
3	97-0760	Cap Nut	1	Yes
4	-	Lever Handle ^{1,2}	1	Yes
5	01-4507	1/8" X 1/2" Double Ended Groove Pin	2	No
6	97-0528	Hub Plate	1	Yes
	97-0549	Spindle (1 3/4" Door)	1	
7	97-0550	Spindle (2" Door)	1	Yes
	97-0551	Spindle (2 1/4" Door)	1	
8	01-1182	Cr-Chms #10-32 X 19/64"	1	Yes
9	97-0425	Hub Spring (Std)	1	Yes
10	97-0329	Locking Tail	1	Yes
11	97-3932	Solenoid Cover Assembly (Fail Secure)	1	Yes
12	68-1402	Retainer Plate, Electrical Function	1	Yes
13	01-3563	Machine Screw #5-40 X 1/4"	2	Yes
1.4	52-3287	24V Pull Solenoid & Bridge Assy, Exit Trim	1	Yes
14	52-3289	24V Push Solenoid & Bridge Assy, Exit Trim	1	Yes
15	97-0799	Fork	1	Yes
	01-4451	Thru Bolt #1/4-20 X 2 3/8" (1 3/4" Door)	2	
Not Shown	01-4372	Thru Bolt #1/4-20 X 2 5/8" (2" Door)	2	Yes
SHOWII	01-4373	Thru Bolt #1/4-20 X 2 7/8" (2 1/4" Door)	2	

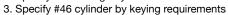
- 1. Specify finish
- 2. Specify lever design by hand

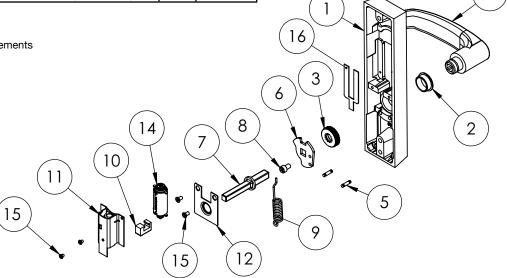


Item	Part No.	Description	Qty	Sellable
1	97-0574	ET Case	1	No
2	97-0477	Bushing Insert	1	Yes
3	97-0760	Cap Nut	1	Yes
4	_	Lever Handle ^{1,2}	1	Yes
5	01-4507	1/8 X 1/2 Double Ended Groove Pin	2	No
6	97-0528	Hub Plate	1	Yes
	97-0549	Spindle (1 3/4" Door)	1	Yes
7	97-0550	Spindle (2" Door)	1	Yes
	97-0551	Spindle (2 1/4" Door)	1	Yes
	_	Cylinder ^{1,3}	1	Yes
Not	13-0086	Backplate	1	Yes
Shown	13-0074	Connecting Screw	2	Yes
	13-0075	Connecting Screw (2 1/2" Door And Over)	2	Yes
8	01-1182	CR-CHMS #10-32 X .297	1	Yes
9	97-0425	Hub Spring (Std)	1	Yes
10	97-0329	Locking Tail	1	Yes
11	97-3932	Solenoid Cover	1	Yes
12	68-1402	Retainer Plate, Electrical Function	1	Yes
13	01-1154	#6-32 X 1/4" PH Flat Undercut Ms	2	Yes
	52-3287	24V Pull Solenoid & Bridge Assy, Exit Trim	1	Yes
14	52-3289	24V Push Solenoid & Bridge Assy, Exit Trim	1	Yes
14	52-3288	12V Pull Solenoid & Bridge Assy, Exit Trim	1	Yes
	52-3290	12V Push Solenoid & Bridge Assy, Exit Trim	1	Yes
15	01-4560	#3-48 X 1/8" Pan CR-Ohms	2	Yes
16	97-0799	Fork	1	Yes
	01-4451	Thru Bolt #1/4-20 X 2 3/8" (1 3/4" Door)	2	Yes
Not Shown	01-4372	Thru Bolt #1/4-20 X 2 5/8" (2" Door)	2	Yes
Silowii	01-4373	Thru Bolt #1/4-20 X 2 7/8" (2 1/4" Door)	2	Yes



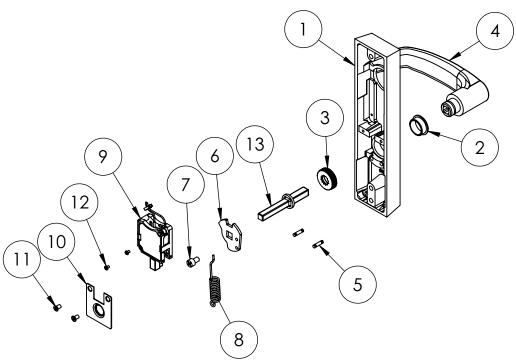
2. Specify lever design by hand





Item	Part No.	Description	Qty	Sellable
1	97-0574	Electric ET Case W/ Cylinder Prep	1	No
2	97-0477	Bushing Insert	1	Yes
3	97-0760	Cap Nut	1	Yes
4	_	Lever Handle ^{1,3}	1	Yes
5	01-4507	1/8 X 1/2 Double Ended Groove Pin	2	No
Not Shown	_	Cylinder ^{1,2}	1	Yes
6	97-0528	Hub Plate (Std)	1	Yes
7	01-1182	Cr-Chms #10-32 X 19/64"	1	Yes
8	97-0425	Hub Spring (Std)	1	Yes
9	52-2556	Motor & Housing Assembly	1	Yes
10	68-1402	Retainer Plate, Electrical Function	1	Yes
11	01-1154	#6-32 X 1/4" Ph Flat Head Machine Screw	2	Yes
12	01-4540	#3-48 X 5/8" Ph Pan Head Machine Screw	2	Yes
	97-0549	Spindle (1 3/4" Door)	1	Yes
13	97-0550	Spindle (2" Door)	1	Yes
	97-0551	Spindle (2 1/4" Door)	1	Yes
	01-4451	Thru Bolt #1/4-20 X 2 3/8" (1 3/4" Door)	2	Yes
Not Shown	01-4372	Thru Bolt #1/4-20 X 2 5/8" (2" Door)	2	Yes
SHOWIT	01-4373	Thru Bolt #1/4-20 X 2 7/8" (2 1/4" Door)	2	Yes

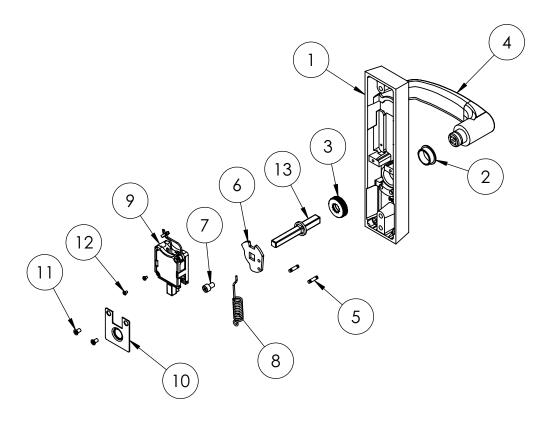
- 1. Specify finish
- 2. Specify #46 cylinder by keying requirements
- 3. Specify lever design by hand



15

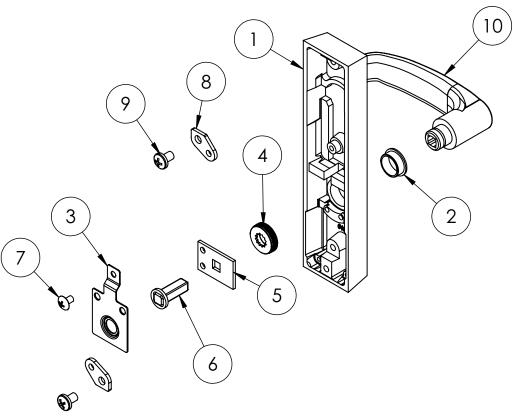
Item	Part No.	Description	Qty	Sellable
1	97-0575	Electric ET Case W/O Cylinder Prep ¹	1	No
2	97-0477	Bushing Insert	1	Yes
3	97-0760	Cap Nut	1	Yes
4	_	Lever Handle ^{1,2}	1	Yes
5	01-4507	1/8" X 1/2" Double Ended Groove Pin	2	No
6	97-0528	Hub Plate (Std)	1	Yes
7	01-1182	Cr-Chms #10-32 X 19/64"	1	Yes
8	97-0425	Hub Spring (Std)	1	Yes
9	52-2556	Motor & Housing Assembly	1	Yes
10	68-1402	Retainer Plate, Electrical Function	1	Yes
11	01-1154	#6-32 X 1/4" Ph Flat Head Machine Screw	2	Yes
12	01-4540	#3-48 X 5/8" Ph Pan Head Machine Screw	2	Yes
	97-0549	Spindle (1 3/4" Door)	1	Yes
13	97-0550	Spindle (2" Door)	1	Yes
	97-0551	Spindle (2 1/4" Door)	1	Yes
	01-4451	Thru Bolt #1/4-20 X 2 3/8" (1 3/4" Door)	2	Yes
Not Shown	01-4372	Thru Bolt #1/4-20 X 2 5/8" (2" Door)	2	Yes
SHOWIT	01-4373	Thru Bolt #1/4-20 X 2 7/8" (2 1/4" Door)	2	Yes

- 1. Specify finish
- 2. Specify lever design by hand



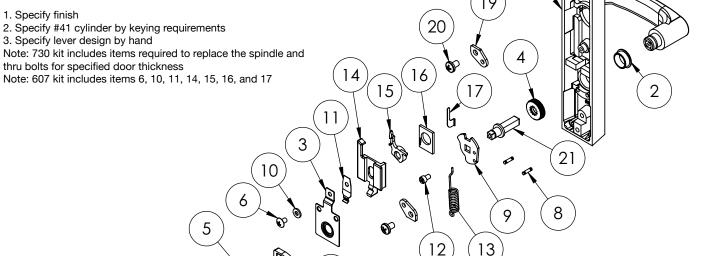
Item	Part No.	Description	Qty	Sellable
1	97-0435	ET Case, Off-Set Mounting ¹	1	No
2	97-0477	Bushing Insert	1	Yes
3	68-1393	Retaining Plate	1	Yes
4	97-0760	Cap Nut	1	Yes
5	97-0522	Hub Plate (704/710)	1	Yes
6	97-0573	Spindle (704/710)	1	Yes
7	01-1183	Cr-Thms #10-32 X 5/16"	1	Yes
8	68-0853	Bracket	2	Yes
9	01-1478	Cr Pan Hd Mach Screw #1/4-20 X 3/8"	2	Yes
10	_	Lever Handle ^{1,2}	1	Yes
	01-4451	Thru Bolt #1/4-20 X 2 3/8" (1 3/4" Door)	2	Yes
Not Shown	01-4372	Thru Bolt #1/4-20 X 2 5/8" (2" Door)	2	Yes
GHOWH	01-4373	Thru Bolt #1/4-20 X 3 7/8" (2 1/4" Door)	2	Yes

- 1. Specify finish
- 2. Specify lever design by hand



17

Item	Part No.	Description	Qty	Sellable
1	97-0436	ET Case, Off-Set Mounting	1	No
2	97-0477	Bushing Insert	1	Yes
3	68-1393	Retaining Plate	1	Yes
4	97-0760	Cap Nut	1	Yes
5	01-1027	Ph Fl U'cut Ms #10-24 X 3/8"	1	Yes
6	01-1183	Cr-Thms #10-32 X 5/16"	1	Yes
7		Lever Handle ^{1,3}	1	Yes
		Cylinder Assembly ^{1,2}	1	Yes
Not Shown	97-0350	Collar ¹	1	Yes
SHOWIT	13-0180	Cylinder Nut	1	Yes
8	01-4507	1/8" X 1/2" Double Ended Groove Pin	2	No
9	97-0528	Hub Plate (Std)	1	Yes
10	97-0557	Fusible Link	1	Yes
11	97-0571	Locking Slide Spring	1	Yes
12	01-1182	Cr-Chms #10-32 X 19/64"	1	Yes
13	97-0425	Hub Spring (Std)	1	Yes
14	97-0355	Locking Slide (706)	1	Yes
	97-0356	Locking Slide (713)	1	Yes
15	97-0558	Slide Support	1	No
16	97-0563	Spring Support	1	No
17	97-0564	Return Spring	1	No
18	68-0852	Cam 700-4	1	Yes
19	68-0853	Bracket	2	Yes
20	01-1478	Cr Pan Hd Mach Screw #1/4-20 X 3/8"	2	Yes
	97-0549	Spindle (1 3/4" Door) (730-4)	1	Yes
21	97-0550	Spindle (2" Door) (730-5)	1	Yes
	97-0551	Spindle (2 1/4" Door) (730-6)	1	Yes
	01-4451	Thru Bolt #1/4-20 X 2 3/8" (1 3/4" Door)	2	Yes
Not Shown	01-4372	Thru Bolt #1/4-20 X 2 5/8" (2" Door)	2	Yes
SHOWII	01-4373	Thru Bolt #1/4-20 X 2 7/8" (2 1/4" Door)	2	Yes

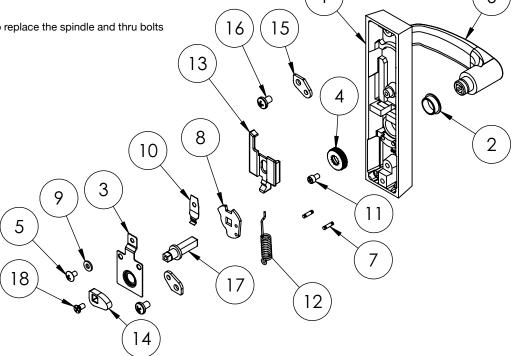


SARGENT ASSA ABLOY

Item	Part No.	Description	Qty	Sellable
1	97-0435	ET Case, Off-Set Mounting	1	No
2	97-0477	Bushing Insert	1	Yes
3	68-1393	Retaining Plate	1	Yes
4	97-0760	Cap Nut	1	Yes
5	01-1183	Cr-Thms #10-32 X 5/16"	1	Yes
6	_	Lever Handle ^{1,2}	1	Yes
7	01-4507	1/8 X 1/2 Double Ended Groove Pin	2	No
8	97-0528	Hub Plate (Std)	1	Yes
9	97-0557	Fusible Link	1	Yes
10	97-0571	Locking Slide Spring	1	Yes
11	01-1182	Cr-Chms #10-32 X 19/64"	1	Yes
12	97-0425	Hub Spring (Std)	1	Yes
13	97-0356	Locking Slide (713)	1	Yes
14	68-0852	Cam 700-4	1	Yes
15	68-0853	Bracket	2	Yes
16	01-1478	Cr Pan Hd Mach Screw #1/4-20 X 3/8"	2	Yes
	730-4	Spindle Retrofit Kit (1 3/4" Door)	1	Yes
17	730-5	Spindle Retrofit Kit (2" Door)	1	Yes
	730-6	Spindle Retrofit Kit (2 1/4" Door)	1	Yes
18	01-1027	Cr-Fhms #10-24 X 3/8"	1	Yes
	01-4451	Thru Bolt #1/4-20 X 2 3/8" (1 3/4" Door)	2	Yes
Not Shown	01-4372	Thru Bolt #1/4-20 X 2 5/8" (2" Door)	2	Yes
SHOWIT	01-4373	Thru Bolt #1/4-30 X 2 7/8" (2 1/4" Door)	2	Yes

1. Specify finish

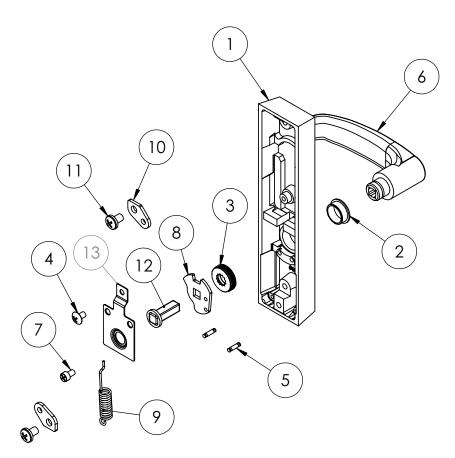
2. Specify lever design by hand Note: 730 kit includes items required to replace the spindle and thru bolts for specified door thickness



The warranty on SARGENT® products becomes void if the product is modified in any way, regardless of whether the modification causes or contributes to any alleged defect. If a SARGENT product is modified it may no longer meet industry certification and

Item	Part No.	Description	Qty	Sellable
1	97-0435	ET Case, Off-Set Mounting ¹	1	No
2	97-0477	Bushing Insert	1	Yes
3	97-0760	Cap Nut	1	Yes
4	01-1183	Cr-Thms #10-32 X 5/16"	1	Yes
5	01-4507	1/8 X 1/2 Double Ended Groove Pin	2	No
6	_	Lever Handle ^{1,2}	1	Yes
7	01-1182	Cr-Chms #10-32 X 19/64"	1	Yes
8	97-0528	Hub Plate	1	Yes
9	97-0425	Hub Spring (Std)	1	Yes
10	68-0853	Bracket	2	Yes
11	01-1478	Cr Pan Hd Mach Screw #1/4-20 X 3/8"	2	Yes
12	97-0573	Spindle	1	Yes
13	68-1393	Retaining Plate	1	Yes
	01-4451	Thru Bolt #1/4-20 X 2 3/8" (1 3/4" Door)	2	Yes
Not Shown	01-4372	Thru Bolt #1/4-20 X 2 5/8" (2" Door)	2	Yes
SHOWII	01-4373	Thru Bolt #1/4-20 X 2 7/8" (2 1/4" Door)	2	Yes

- 1. Specify finish
- 2. Specify lever design by hand



A8231 5/17

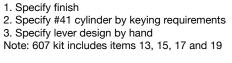


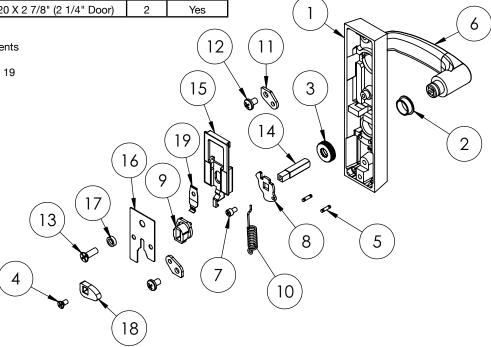
Item	Part No.	Description	Qty	Sellable
1	97-0436	ET Case, Off-Set Mounting	1	No
2	97-0477	Bushing Insert	1	Yes
3	97-0760	Cap Nut	1	Yes
4	01-1027	Cr-Fhms #10-24 X 3/8"	1	Yes
5	01-4507	1/8 X 1/2 Double Ended Groove Pin	2	No
6	_	Lever Handle ^{1,3}	1	Yes
7	01-1182	Cr-Chms #10-32 X 19/64"	1	Yes
	_	Cylinder ^{1,2}	1	Yes
Not Shown	97-0350	Collar ¹	1	Yes
SHOWI	13-0180	Cylinder Nut	1	Yes
8	97-0478	Lower Hub Plate	1	Yes
9	97-0479	Spindle Lock	1	Yes
10	97-0425	Hub Spring (Std)	1	Yes
11	68-0853	Bracket	2	Yes
12	01-1478	Cr Pan Hd Ms #1/4-20 X 3/8"	2	Yes
13	01-1183	Cr-Fhms #10-32 X 5/16"	1	Yes
	97-3098	Spindle Assembly (1 3/4" Door)	1	Yes
14	97-3099	Spindle Assembly (2" Door)	1	Yes
	97-3100	Spindle Assembly (2 1/4" Door)	1	Yes
15	97-0475	Locking Slide (743)	1	Yes
16	97-0581	Retaining Plate	1	Yes
17	97-0582	Spacer	1	Yes
18	68-0852	Cam 700-4	1	Yes
19	97-0347	Locking Slide Spring	1	Yes
	01-4451	Thru Bolt #1/4-20 X 2 3/8" (1 3/4" Door)	2	Yes
Not Shown	01-4372	Thru Bolt #1/4-20 X 2 5/8" (2" Door)	2	Yes
SHOWII	01-4373	Thru Bolt #1/4-20 X 2 7/8" (2 1/4" Door)	2	Yes

1. Specify finish

2. Specify #41 cylinder by keying requirements 3. Specify lever design by hand Note: 607 kit includes items 13, 15, 17 and 19 12 0 15 14 8 2 19 13 10 18

Item	Part No.	Description	Qty	Sellable
1	97-0436	ET Case, Off-Set Mounting	1	No
2	97-0477	Bushing Insert	1	Yes
3	97-0760	Cap	1	Yes
4	01-1027	Cr-Fhms #10-24 X 3/8"	1	Yes
5	01-4507	1/8 X 1/2 Double Ended Groove Pin	2	No
6	-	Lever Handle ^{1,3}	1	Yes
7	01-1182	Cr-Chms #10-32 X 19/64"	1	Yes
8	97-0478	Lower Hub Plate	1	Yes
	ı	Cylinder ^{1,2}	1	Yes
Not Shown	97-0350	Collar ¹	1	Yes
SHOWIT	13-0180	Cylinder Nut	1	Yes
9	97-0479	Spindle Lock	1	Yes
10	97-0425	Hub Spring (Std)	1	Yes
11	68-0853	Bracket	2	Yes
12	01-1478	Cr Pan Hd Ms #1/4-20 X 3/8"	2	Yes
13	01-1183	Cr-Fhms #10-32 X 3/8"	1	Yes
	97-3092	Spindle Assembly (1 3/4" Door)	1	Yes
14	97-3093	Spindle Assembly (2" Door)	1	Yes
	97-3094	Spindle Assembly (2 1/4" Door)	1	Yes
15	97-0476	Locking Slide (746)	1	Yes
16	97-0581	Retaining Plate	1	Yes
17	97-0582	Spacer	1	Yes
18	68-0852	Cam 700-4	1	Yes
19	97-0347	Locking Slide Spring	1	Yes
	01-4451	Thru Bolt #1/4-20 X 2 3/8" (1 3/4" Door)	2	Yes
Not Shown	01-4372	Thru Bolt #1/4-20 X 2 5/8" (2" Door)	2	Yes
SHOWII	01-4373	Thru Bolt #1/4-20 X 2 7/8" (2 1/4" Door)	2	Yes







Item	Part No.	Description	Qty	Sellable
1	97-0437	ET Case, Off-Set Mounting	1	No
2	97-0477	Bushing Insert	1	Yes
3	97-0760	Cap Nut	1	Yes
4		Lever Handle ^{1,2}	1	Yes
5	01-4507	1/8" X 1/2" Double Ended Groove Pin	2	No
	730-4	Spindle Retrofit Kit (1 3/4" Door)	1	Yes
6	730-5	Spindle Retrofit Kit (2" Door)	1	Yes
	730-6	Spindle Retrofit Kit (2 1/4" Door)	1	Yes
7	01-1478	Cr Pan Hd Mach Screw #1/4 X 3/8"	2	Yes
8	01-1182	Cr-Chms #10-32 X 19/64"	1	Yes
9	97-0425	Hub Spring (Std)	1	Yes
10	97-0528	Hub Plate	1	Yes
11	97-0329	Locking Tail	1	Yes
12	97-3932	Solenoid Cover Assembly (Fail Secure)	1	Yes
13	68-1402	Retainer Plate, Electrical Function	1	Yes
14	01-3563	Machine Screw #5-40 X 1/4"	2	Yes
15	68-0852	Cam 700-4	1	Yes
16	68-0853	Bracket	2	Yes
	52-3287	24V Pull Solenoid & Bridge Assy, Exit Trim	1	Yes
17	52-3289	24V Push Solenoid & Bridge Assy, Exit Trim	1	Yes
	52-3290	12V Push Solenoid & Bridge Assy, Exit Trim	1	Yes
18	97-0799	Fork	1	Yes
	01-4451	Thru Bolt #1/4-20 X 2 3/8" (1 3/4" Door)	2	Yes
Not Shown	01-4372	Thru Bolt #1/4-20 X 2 5/8" (2" Door)	2	Yes
SHOWII	01-4373	Thru Bolt #1/4-20 X 2 7/8" (2 1/4" Door)	2	Yes

1. Specify lever design by hand
2. Specify lever design by hand
Note: 730 kit includes items required to replace the spindle and thru bolts for specified door thickness

7

13

6

8

3

10

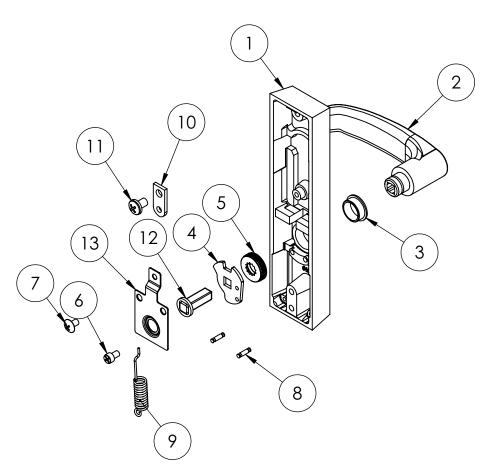
5

10

5

Item	Part No.	Description	Qty	Sellable
1	97-0523	ET Case, Drop Mounting	1	No
2	1	Lever Handle ¹	1	Yes
3	97-0477	Bushing Insert	1	Yes
4	97-0528	Hub Plate	1	Yes
5	97-0760	Cap Nut	1	Yes
6	01-1182	Cr-Thms #10-32 X 19/64"	1	Yes
7	01-1183	Cr-Thms #10-32 X 5/16"	1	Yes
8	01-4507	1/8" X 1/2" Double Ended Groove Pin	2	No
9	97-0425	Hub Spring (Std)	1	Yes
10	68-1254	Extension Bracket	1	Yes
11	01-1478	Cr Pan Hd Mach Screw #1/4-20 X 3/8"	1	Yes
12	97-0573	Spindle	1	Yes
13	68-1393	Retaining Plate	1	Yes
Not Shown	01-4451	Thru Bolt #1/4-20 X 2 3/8" (1 3/4" Door)	2	Yes

- 1. Specify finish
- 2. Specify lever design by hand

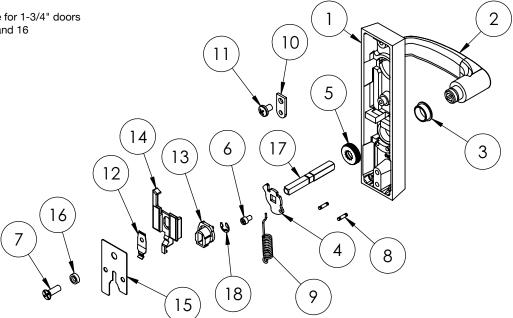




Item	Part No.	Description	Qty	Sellable
1	97-0524	ET Case, Drop Mounting	1	No
2		Lever Handle ^{1,3}	1	Yes
3	97-0477	Bushing Insert	1	Yes
4	97-0478	Lower Hub Plate	1	Yes
5	97-0760	Cap Nut	1	Yes
6	01-1182	Cr-Thms #10-32 X 19/64"	1	Yes
7	01-1183	Cr-Fhms #10-32 X 5/16"	1	Yes
8	01-4507	1/8 X 1/2 Double Ended Groove Pin	2	No
		Cylinder ^{1,2}	1	Yes
Not Shown	97-0350	Collar ¹	1	Yes
CHOWIT	13-0380	Cylinder Nut	1	Yes
9	97-0425	Hub Spring (Std)	1	Yes
10	68-1254	Extension Bracket	1	Yes
11	01-1478	Cr Pan Hd Ms #1/4-20 X 3/8"	1	Yes
12	97-0347	Locking Slide Spring	1	Yes
13	97-0479	Spindle Lock	1	Yes
14	97-0475	Locking Slide (743)	1	Yes
15	97-0581	Retaining Plate	1	Yes
16	97-0582	Spacer	1	Yes
17	97-3092	Spindle Assembly	1	Yes
18	97-0527	E Clip 0.312 Shaft	1	Yes
Not Shown	01-4451	Thru Bolt #1/4-20 X 2 3/8" (1 3/4" Door)	2	Yes

- 1. Specify finish
- 2. Specify #41 cylinder by keying requirements
- 3. Specify lever design by hand Note: 700-6 ET control is only available for 1-3/4" doors

Note: 607 kit contains items 7, 12, 14 and 16



The warranty on SARGENT® products becomes void if the product is modified in any way, regardless of whether the modification causes or contributes to any alleged defect. If a SARGENT product is modified it may no longer meet industry certification and quality control standards applicable to the original product and is no longer a genuine SARGENT product. Copyright ©2017 Sargent Manufacturing Company, an ASSA ABLOY Group company. All rights reserved. Reproduction in whole or in part without the express written permission of Sargent Manufacturing Company is prohibited.

Item	Part No.	Description	Qty	Sellable
1	97-0524	ET Case, Drop Mounting	1	No
2	_	Lever Handle ^{1,3}	1	Yes
3	97-0477	Bushing Insert	1	Yes
4	97-0478	Lower Hub Plate	1	Yes
5	97-0760	Cap Nut	1	Yes
	_	Cylinder ^{1,2}	1	Yes
Not Shown	97-0350	Collar ¹	1	Yes
Chown	13-0180	Cylinder Nut	1	Yes
6	01-1182	Cr-Thms #10-32 X 19/64"	1	Yes
7	01-1183	Cr-Fhms #10-32 X 3/8"	1	Yes
8	01-4507	1/8" X 1/2" Double Ended Groove Pin	2	No
9	97-0425	Hub Spring (Std)	1	Yes
10	68-1254	Extension Bracket	1	Yes
11	01-1478	Cr Pan Hd Ms #1/4-20 X 3/8"	1	Yes
12	97-0347	Locking Slide Spring	1	Yes
13	97-0479	Spindle Lock	1	Yes
14	97-0526	Locking Slide (746-6)	1	No
15	97-0581	Retaining Plate	1	Yes
16	97-0582	Spacer	1	Yes
17	97-3092	Spindle Assembly	1	Yes
18	97-0527	E Clip 0.312 Shaft	1	Yes
	01-4451	Thru Bolt #1/4-20 X 2 3/8" (1 3/4" Door)	2	Yes
Not Shown	01-4372	Thru Bolt #1/4-20 X 2 5/8" (2" Door)	2	Yes
Silowii	01-4373	Thru Bolt #1/4-20 X 2 7/8" (2 1/4" Door)	2	Yes

- 1. Specify finish
- 2. Specify #41 cylinder by keying requirements
- 3. Specify lever design by hand

Note: 700-6 ET control is only available for 1-3/4" doors
Note: 607 kit includes items 7, 12, 14 and 16

11

12

13

14

17

18

18

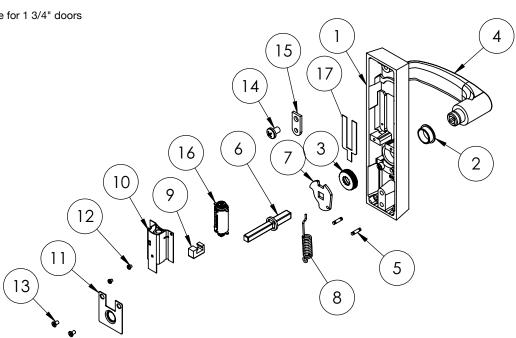
26

Item	Part No.	Description	Qty	Sellable
1	97-0525	ET Case, Drop Mounting	1	No
2	97-0477	Bushing Insert	1	Yes
3	97-0760	Cap Nut	1	Yes
4	-	Lever Handle ^{1,2}	1	Yes
5	01-4507	1/8" X 1/2" Double Ended Groove Pin	2	No
6	97-0549	Spindle (Lockable 700 And 700-6)	1	Yes
7	97-0480	Locking Piece For -6 And -8	1	Yes
8	97-0425	Hub Spring (Std)	1	Yes
9	97-0329	Locking Tail	1	Yes
10	97-3932	Solenoid Cover Assembly	1	Yes
11	68-1402	Retainer Plate, Electrical Function	1	Yes
12	01-3563	Machine Screw #5-40 X 1/4"	2	Yes
13	01-1154	CR-FHMS #6-32 X 1/4"	2	Yes
14	01-1478	CR Pan Hd Mach Screw #1/4-20 X 3/8"	1	Yes
15	68-1254	Extension Bracket	1	Yes
	52-3287	24V Pull Solenoid & Bridge Assy, Exit Trim	1	Yes
10	52-3288	12V Pull Solenoid & Bridge Assy, Exit Trim	1	Yes
16	52-3289	24V Push Solenoid & Bridge Assy, Exit Trim	1	Yes
	52-3290 12V Push Solenoid & Bridge Assy, Exit Trim		1	Yes
17	97-0799	Fork	1	Yes
	01-4451	Thru Bolt #1/4-20 X 2 3/8" (1 3/4" Door)	2	Yes
Not Shown	01-4372	Thru Bolt #1/4-20 X 2 5/8" (2" Door)	2	Yes
SHOWII	01-4373	Thru Bolt #1/4-20 X 2 7/8" (2 1/4" Door)	2	Yes

1. Specify finish

2. Specify lever design by hand

Note: 700-6 ET control is only available for 1 3/4" doors



The warranty on SARGENT® products becomes void if the product is modified in any way, regardless of whether the modification causes or contributes to any alleged defect. If a SARGENT product is modified it may no longer meet industry certification and quality control standards applicable to the original product and is no longer a genuine SARGENT product.

Copyright ©2017 Sargent Manufacturing Company, an ASSA ABLOY Group company. All rights reserved. Reproduction in whole or in part without the express written permission of Sargent Manufacturing Company is prohibited.

Item	Part No.	Description	Qty	Sellable
1	97-0429	ET Case	1	No
2	97-0477	Bushing Insert	1	Yes
3	68-1393	Retaining Plate	1	Yes
4	97-0760	Cap Nut	1	Yes
5	01-1183	Cr-Thms #10-32 X 5/16"	1	Yes
6	_	Lever Handle ^{1,3}	1	Yes
7	01-4507	1/8" X 1/2" Double Ended Groove Pin	2	No
8	97-0480	Locking Piece For -6 And -8	1	Yes
9	97-0557	Fusible Link	1	Yes
10	97-0571	Locking Slide Spring	1	Yes
11	01-1182	Cr-Chms #10-32 X 19/64"	1	Yes
12	97-0425	Hub Spring (Std)	1	Yes
13	97-0355	Locking Slide (706)	1	Yes
	97-0356	Locking Slide (713)	1	Yes
14	97-0541	Spindle (Cross)	1	Yes
15	97-0563	Spring Support	1	No
16	97-0564	Return Spring	1	No
17	97-0558	Slide Support	1	No
	01-4451	Thru Bolt #1/4-20 X 2 3/8" (1 3/4" Door)	2	Yes
Not Shown	01-4372	Thru Bolt #1/4-20 X 2 5/8" (2" Door)	2	Yes
Cilowii	01-4373	Thru Bolt #1/4-20 X 2 7/8" (2 1/4" Door)	2	Yes

- 1. Specify finish
- 2. Specify #41 cylinder by keying requirements
- 3. Specify lever design by hand

Note: 730 kit includes items required to replace the spindle and thru bolts for specified door thickness
Note: 607 kit includes items 5, 9, 10, 13, 15, 16, and 17

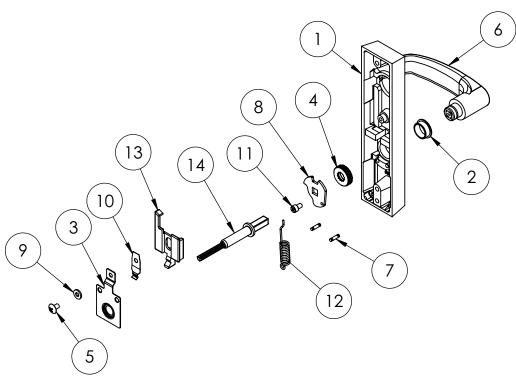
The warranty on SARGENT® products becomes void if the product is modified in any way, regardless of whether the modification causes or contributes to any alleged defect. If a SARGENT product is modified it may no longer meet industry certification and quality control standards applicable to the original product and is no longer a genuine SARGENT product.

A8231 5/17

Item	Part No.	Description	Qty	Sellable
1	97-0429	ET Case	1	No
2	97-0477	Bushing Insert	1	Yes
3	68-1393	Retaining Plate	1	Yes
4	97-0760	Cap Nut	1	Yes
5	01-1183	Cr-Thms #10-32 X 5/16"	1	Yes
6	-	Lever Handle ^{1,2}	1	Yes
7	01-4507	1/8" X 1/2" Double Ended Groove Pin	2	No
8	97-0480	Locking Piece For -6 And -8	1	Yes
9	97-0557	Fusible Link	1	Yes
10	97-0571	Locking Slide Spring	1	Yes
11	01-1182	Cr-Chms #10-32 X 19/64"	1	Yes
12	97-0425	Hub Spring (Std)	1	Yes
13	97-0356	Locking Slide (713)	1	Yes
	730-7	Spindle Retrofit Kit (1 3/4" Door)	1	Yes
14	730-8	Spindle Retrofit Kit (2" Door)	1	Yes
	730-9	Spindle Retrofit Kit (2 1/4" Door)	1	Yes
	01-4451	Thru Bolt #1/4-20 X 2 3/8" (1 3/4" Door)	2	Yes
Not Shown	01-4372	Thru Bolt #1/4-20 X 2 5/8" (2" Door)	2	Yes
GHOWH	01-4373	Thru Bolt #1/4-20 X 2 7/8" (2 1/4" Door)	2	Yes

^{1.} Specify finish

Note: 730 kit includes items required to replace the spindle and thru bolts for specified door thickness



The warranty on SARGENT® products becomes void if the product is modified in any way, regardless of whether the modification causes or contributes to any alleged defect. If a SARGENT product is modified it may no longer meet industry certification and

^{2.} Specify lever design by hand

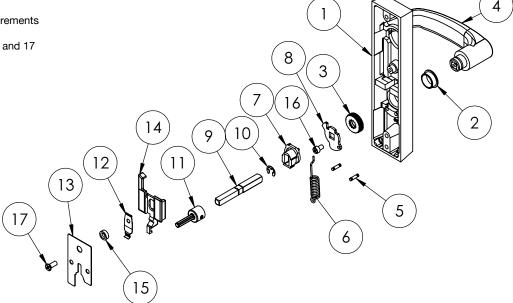
Item	Part No.	Description	Qty	Sellable
1	97-0428	ET Case	1	No
2	97-0477	Bushing Insert	1	Yes
3	97-0760	Cap Nut	1	Yes
4	_	Lever Handle ^{1,3}	1	Yes
5	01-4507	1/8" X 1/2" Double Ended Groove Pin	2	No
6	97-0425	Hub Spring (Std)	1	Yes
7	97-0479	Spindle Lock	1	Yes
	_	Cylinder ^{1,2}	1	Yes
Not Shown	97-0350	Collar ¹	1	Yes
Shown	13-0180	Cylinder Nut	1	Yes
8	97-0478	Lower Hub Plate	1	Yes
	97-3092 Spindle Assembly (1 3/4" Door)	Spindle Assembly (1 3/4" Door)	1	Yes
9	97-3093	Spindle Assembly (2" Door)	1	Yes
	97-3094	Spindle Assembly (2 1/4" Door)	1	Yes
10	97-0527	E Clip 0.312 Shaft	1	Yes
11	68-3671	Spindle Adapter	1	Yes
12	97-0347	Locking Slide Spring	1	Yes
13	97-0581	Retaining Plate	1	Yes
14	97-0475	Locking Slide (743)	1	Yes
15	97-0582	Spacer	1	Yes
16	01-1182	Cr-Chms #10-32 X 19/64"	1	Yes
17	01-1183	Cr-Fhms #10-32 X 5/16"	1	Yes
	01-4451	Thru Bolt #1/4-20 X 2 3/8" (1 3/4" Door)	2	Yes
Not Shown	01-4372	Thru Bolt #1/4-20 X 2 5/8" (2" Door)	2	Yes
Onown	01-4373	Thru Bolt #1/4-20 X 2 7/8" (2 1/4" Door)	2	Yes



2. Specify #41 cylinder by keying requirements

3. Specify lever design by hand

Note: 607 kit includes items 12, 14, 15 and 17





Item	Part No.	Description	Qty	Sellable
1	97-0428	ET Case	1	No
2	97-0477	Bushing Insert	1	Yes
3	97-0760	Cap Nut	1	Yes
4		Lever Handle ^{1,3}	1	Yes
5	01-4507	1/8" X 1/2" Double Ended Groove Pin	2	No
6	97-0425	Hub Spring (Std)	1	Yes
7	97-0479	Spindle Lock	1	Yes
8	97-0478	Lower Hub Plate	1	Yes
		Cylinder ^{1,2}	1	Yes
Not Shown	97-0350	Collar ¹	1	Yes
Onown	13-0180 Cylinder Nut		1	Yes
	97-3092 Spindle Assembly (1 3/4" Door)		1	Yes
9	97-3093	Spindle Assembly (2" Door)	1	Yes
	97-3094	Spindle Assembly (2 1/4" Door)	1	Yes
10	97-0527	E Clip 0.312 Shaft	1	Yes
11	68-3671	Spindle Adapter	1	Yes
12	97-0347	Locking Slide Spring	1	Yes
13	97-0581	Retaining Plate	1	Yes
14	97-0476	Locking Slide (746 Function)	1	Yes
15	97-0582	Spacer	1	Yes
16	01-1182	Cr-Chms #10-32 X 19/64"	1	Yes
17	01-1183	Cr-Fhms #10-32 X 3/8"	1	Yes
	01-4451	Thru Bolt #1/4-20 X 2 3/8" (1 3/4" Door)	2	Yes
Not Shown	01-4372	Thru Bolt #1/4-20 X 2 5/8" (2" Door)	2	Yes
CHOWIT	01-4373	Thru Bolt #1/4-20 X 2 7/8" (2 1/4" Door)	2	Yes

- 1. Specify finish

2. Specify #41 cylinder by keying requirements 3. Specify lever design by hand Note: 607 kit includes items 12, 14, 15 and 17 8 \mathscr{Q} 10

The warranty on SARGENT® products becomes void if the product is modified in any way, regardless of whether the modification causes or contributes to any alleged defect. If a SARGENT product is modified it may no longer meet industry certification and

Item	Part No.	Description	Qty	Sellable
1	97-0575	ET Case	1	No
2	97-0477	Bushing Insert	1	Yes
3	97-0760	Cap	1	Yes
4	1	Lever Handle ^{1,2}	1	Yes
5	01-4507	1/8" X 1/2" Double Ended Groove Pin	2	No
	730-7	Spindle Retrofit Kit (1 3/4" Door)	1	Yes
Not Shown	730-8	Spindle Retrofit Kit (2" Door)	1	Yes
Onown	730-9	Spindle Retrofit Kit (2 1/4" Door)	1	Yes
6	97-0541	Spindle	1	Yes
7	97-0480	Lower Hub Plate	1	Yes
8	97-0425	Hub Spring (Std)	1	Yes
9	97-0329	Locking Tail	1	Yes
10	97-3932	Solenoid Cover Assembly	1	Yes
11	68-1402	Retainer Plate, Electrical Function	1	Yes
12	01-3563	Machine Screw #5-40 X 1/4"	2	Yes
13	01-1154	Cr-Fhms #6-32 X 1/4"	2	Yes
14	01-1182	Cr-Chms #10-32 X 19/64"	1	Yes
	52-3287	24V Pull Solenoid & Bridge Assy, Exit Trim	1	Yes
4.5	52-3288	12V Pull Solenoid & Bridge Assy, Exit Trim	1	Yes
15	52-3289	24V Push Solenoid & Bridge Assy, Exit Trim	1	Yes
	52-3290	12V Push Solenoid & Bridge Assy, Exit Trim	1	Yes
16	97-0799	Fork	1	Yes
	01-4451	Thru Bolt #1/4-20 X 2 3/8" (1 3/4" Door)	2	Yes
Not Shown	01-4372	Thru Bolt #1/4-20 X 2 5/8" (2" Door)	2	Yes
GIIOWII	01-4373	Thru Bolt #1/4-20 X 2 7/8" (2 1/4" Door)	2	Yes

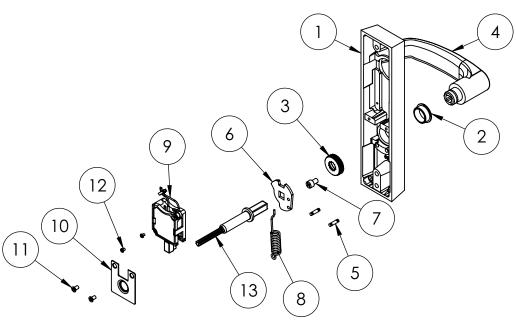
1. Specify finish
2. Specify lever design by hand
Note: 730 kit includes items required to replace the spindle and thru bolts for specified door thickness

10
9
11
10
9
13
5



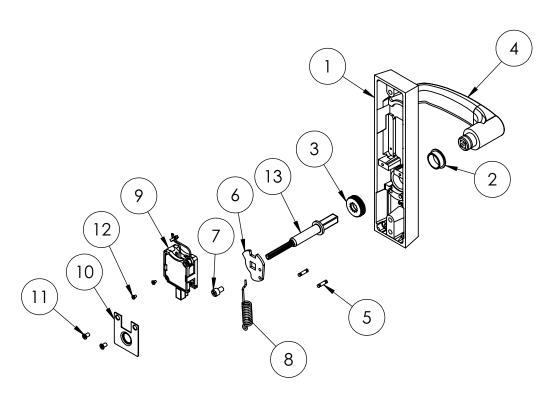
Item	Part No.	Description	Qty	Sellable
1	97-0574	Electric ET Case W/ Cylinder Prep	1	No
2	97-0477	Bushing Insert	1	Yes
3	97-0760	Cap Nut	1	Yes
4	-	Lever Handle ^{1,2}	1	Yes
5	01-4507	1/8" X 1/2" Double Ended Groove Pin	2	No
6	97-0480	Hub Plate (700-8)	1	Yes
7	01-1182	CR-CHMS #10-32 X 19/64"	1	Yes
8	97-0425	Hub Spring (Std)	1	Yes
9	52-2556	Motor & Housing Assembly	1	Yes
10	68-1402	Retainer Plate, Electrical Function	1	Yes
11	01-1154	#6-32 X 1/4" Ph Flat Head Machine Screw	2	Yes
12	01-4540	#3-48 X 5/8" Ph Pan Head Machine Screw	2	Yes
13	97-0541	Spindle (Lockable 700-8)	1	Yes
	01-4451	Thru Bolt #1/4-20 X 2 3/8" (1 3/4" Door)	2	Yes
Not Shown	01-4372	Thru Bolt #1/4-20 X 2 5/8" (2" Door)	2	Yes
GHOWH	01-4373	Thru Bolt #1/4-20 X 2 7/8" (2 1/4" Door)	2	Yes

- 1. Specify finish
- 2. Specify lever design by hand



Item	Part No.	Description	Qty	Sellable
1	97-0575	Electric ET Case W/O Cylinder Prep ¹	1	No
2	97-0477	Bushing Insert	1	Yes
3	97-0760	Cap Nut	1	Yes
4	ı	Lever Handle ^{1,2}	1	Yes
5	01-4507	1/8" X 1/2" Double Ended Groove Pin	2	No
6	97-0480	Hub Plate (700-8)	1	Yes
7	01-1182	Cr-Chms #10-32 X 19/64"	1	Yes
8	97-0425	Hub Spring (Std)	1	Yes
9	52-2556	Motor & Housing Assembly	1	Yes
10	68-1402	Retainer Plate, Electrical Function	1	Yes
11	01-1154	#6-32 X 1/4" Ph Flat Head Machine Screw	2	Yes
12	01-4540	#3-48 X 5/8" Ph Pan Head Machine Screw	2	Yes
13	97-0541	Spindle (Lockable 700-8)	1	Yes
	01-4451	Thru Bolt #1/4-20 X 2 3/8" (1 3/4" Door)	2	Yes
Not Shown	01-4372	Thru Bolt #1/4-20 X 2 5/8" (2" Door)	2	Yes
CHOWIT	01-4373	Thru Bolt #1/4-20 X 2 7/8" (2 1/4" Door)	2	Yes

^{1.} Specify finish



^{2.} Specify lever design by hand

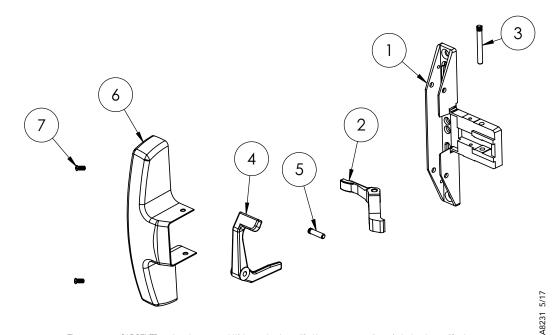
(12-)8313 (12-)8315 (12-)8304 (12-)8310 (12-)8328 (12-)8343 (12-)8344 (12-)8363 (12-)8375 (12-)8376



Function		Assembly No.	Description	Sellable
	4 0/4# Danie	68-2481	LHRB	Yes
(12-) All	1 3/4" Door	68-2482	RHRB	Yes
functions	2"-2 3/4" Door	68-2483	LHRB	Yes
		68-2484	RHRB	Yes

Item	Part No.	Description	Qty	Sellable
1	68-0486	Chassis	1	No
2	68-0241	Lift Arm	1	Yes
3	68-0239	Pivot Pin (Lift Arm)	1	Yes
	68-0489	Lift Lever LHRB 1 3/4" Door	1	Yes
4	68-0490	Lift Lever RHRB 1 3/4" Door	1	Yes
4	68-0491	Lift Lever LHRB 2 3/4" Door	1	Yes
	68-0492	Lift Lever RHRB 2 3/4" Door	1	Yes
5	68-0479	Pivot Pin (Lift Lever)	1	Yes
6	68-0496	Cover ¹	1	Yes
7	68-3905	Cover Screw Pack ¹	2	Yes
	_	900 Series Mortise Assembly ^{1,2,4}	1	Yes
Not	68-2520	Screw Pack Standard	1	Yes
Shown	68-2522	Screw Pack (12-)	1	Yes
	C908	Strike Pack ³ (1 1/4" Standard Lip)	1	Yes

- 1. Specify finish
- 2. Specify hand
- 3. Specify lip length
- 4. Specify function



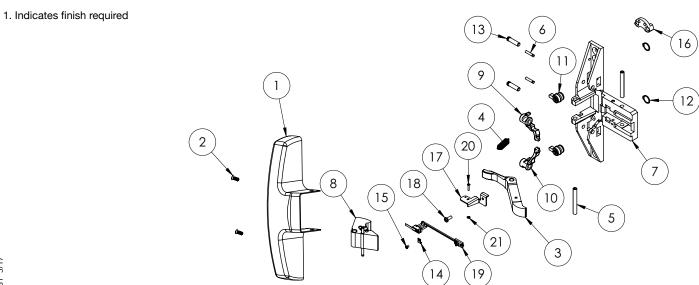
The warranty on SARGENT® products becomes void if the product is modified in any way, regardless of whether the modification causes or contributes to any alleged defect. If a SARGENT product is modified it may no longer meet industry certification and

(12/53-)8504 (12/53-)8513 (12/53-)8543 (12/53-)8573 (12/53-)8506 (12/53-)8515 (12/53-)8544 (12/53-)8574 (12/53-)8510 (12/53-)8540 (12/53-)8546



Function	Assembly No.	Description	Sellable
(12-) All functions	68-5880	LHRB/RHRB	Yes
(12-) 53- All functions	68-7411	LHRB/RHRB	Yes

Item	Part No.	Description	Qty	Sellable
1	68-0495	Cover ¹	1	Yes
2	68-3905	Cover Screw Pack ¹	1	Yes
3	68-1137	Lift Arm	1	Yes
4	98-0028	Latchbolt Spring	1	Yes
5	01-4512	Spirol Pin	2	Yes
6	01-0008	Groove Pin	2	No
7	68-1624	8500 Chassis	1	Yes
8	68-7420	Latchbolt Assembly (53-)	1	Yes
	68-6021	Latchbolt Assembly (Std)	1	Yes
9	68-1625	Lift Lever (RHRB)	1	Yes
10	68-1626	Lift Lever (LHRB)	1	Yes
11	94-0088	Cylinder Hub	2	Yes
12	01-0005	Retaining Ring, Truarc 5100-43	2	Yes
13	68-0479	Lift Lever Pivot Pin	2	No
14	52-0310	Cable Clamp (53-)	1	Yes
15	01-1482	Cr-Phms (#2-56 X 1/8") (53-)	1	Yes
16	13-0458	Cylinder Retainer Pack (04 & 044 Functions Only)	1	Yes
17	68-1686	Switch Bracket (53-)	1	Yes
18	01-1220	#6-32 X 3/8" Length Ph Pn Hd Machine Screw (53-)	1	Yes
19	52-4545	Switch Assembly (53-)	1	Yes
20	01-9446	Machine Screw (#1-72 X 11/32" Ph Fl Hd) (53-)	1	Yes
21	01-0909	Hex Machine Screw Nut (53-)	1	Yes
Not	68-2512	Screw Pack	1	Yes
Shown	657	Strike Pack	1	Yes



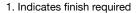
A8231 5/17

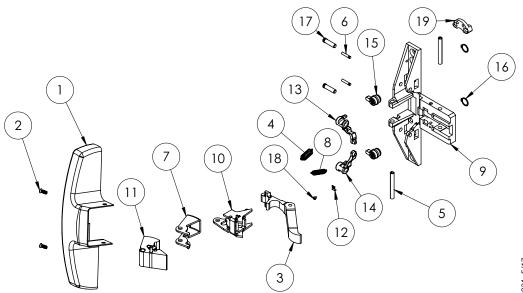
(12-/GL-/59-)8504 (12-/GL-/59-)8506 (12-/GL-/59-)8510 (12-/GL-/59-)8513 (12-/GL-/59-)8515 (12-/GL-/59-)8540 (12-/GL-/59-)8543 (12-/GL-/59-)8544 (12-/GL-/59-)8574



Function	Assembly No.	Description	Sellable
(12-)GL- All functions	68-5881	LHRB/RHRB	YES
(12-)59- All functions	68-5882	LHRB/RHRB	YES

Item	Part No.	Description	Qty	Sellable
1	68-1020	Cover ¹	1	Yes
2	_	Screw Pack ¹	1	Yes
3	68-1353	Lift Arm (Guarded)	1	Yes
4	98-0028	Latchbolt Spring	1	Yes
5	01-4512	Spirol Pin	2	Yes
6	01-0008	Groove Pin	2	No
7	68-1352	Guide	1	Yes
8	68-1394	Extension Spring	1	Yes
9	68-1624	8500 Chassis	1	No
10	68-5949	Guard Bracket & Switch Assembly (59-)	1	No
10	68-5947	8500 Guard Bracket Assembly (GI-)	1	No
11	68-4415	Guarded Latchbolt	1	Yes
12	52-0310	Cable Clamp (59-)	1	Yes
13	68-1625	Lift Lever (RhRb)	1	Yes
14	68-1626	Lift Lever (LhRb)	1	Yes
15	94-0088	Cylinder Hub	2	Yes
16	01-0005	Retaining Ring	2	Yes
17	68-0479	Lift Lever Pivot Pin	2	Yes
18	01-1482	Cr-Phms (#2-56 X 1/8") (59-)	1	Yes
19	13-0458	Cylinder Retainer Pack (04 & 044 Functions Only)	1	Yes
Not	68-2512	Screw Pack	1	Yes
Shown	657	Strike Pack	1	Yes





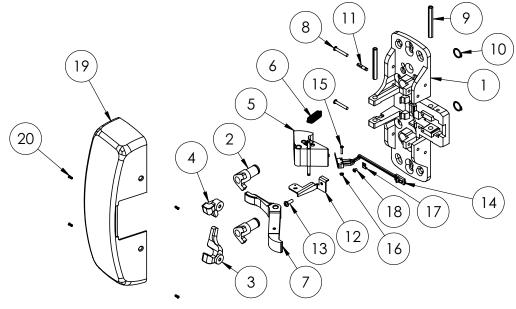
(WS-/53-)8804 (WS-/53-)8815 (WS-/53-)8846 (WS-/53-)8876 (WS-/53-)8882 (WS-/53-)8806 (WS-/53-)8840 (WS-/53-)8873 (WS-/53-)8887 (WS-/53-)8888 (WS-/53-)8810 (WS-/53-)8813 (WS-/53-)8843 (WS-/53-)8844 (WS-/53-)8874 (WS-/53-)8875 (WS-/53-)8881



Function	Assembly No.	Description	Sellable
All functions	00.4004	LHRB/RHRB	V
WS- All functions	68-4261	LHRB/RHRB	Yes
53- All functions	CO CO75	LHRB/RHRB	V
WS-53- All functions	68-6075	LHRB/RHRB	Yes

Item	Assy No.	Part No.	Description	Qty	Sellable
1		68-1389	Chassis Blank (Std)	1	No
2		98-0018	Outside Cylinder Hub	2	Yes
3		68-1366	Lift Lever (RH)	1	Yes
4		68-1367	Lift Lever (LH)	1	Yes
_		68-4413	Standard Latchbolt (68-4261)	1	Yes
5		68-7417	53- Standard Latchbolt (68-6075)	1	Yes
6		98-0028	Latchbolt Spring	1	Yes
7		68-1137	Lift Arm	1	Yes
8		98-0011	Latchbolt Lever Pivot Pin	2	Yes
9	See chart above	01-4512	Spirol Pin	2	Yes
10	above	01-0005	Retaining Ring, Truarc 5100-43	2	Yes
11		01-0008	Groove Pin	1	No
12		68-1685	Switch Bracket (53- Only)	1	Yes
13		01-1482	#2-56 X 1/8" Ph Pn Hd Machine Screw (53- Only)	1	Yes
14		52-4545	Switch Assembly (53- Only)	1	Yes
15		01-9446	#1-72 X 11/32" Ph Fl Hd Machine Screw (53- Only)	1	Yes
16		01-0909	Hex Machine Screw Nut (53- Only)	1	Yes
17		52-0310	Cable Clamp (53- Only)	1	Yes
18		01-1482	Cr-Phms #2-56 X 1/8" (53- Only)	1	Yes
19		68-0406	Cover ¹	1	Yes
20	N1/A	68-3905	Screw Pack ¹	1	Yes
Not	N/A	68-2143	Screw Pack	1	Yes
Shown		649	Strike Pack	1	Yes





The warranty on SARGENT® products becomes void if the product is modified in any way, regardless of whether the modification causes or contributes to any alleged defect. If a SARGENT product is modified it may no longer meet industry certification and quality control standards applicable to the original product and is no longer a genuine SARGENT product.

(12-/WS-/53)8804 (12-/WS-/53)8806 (12-/WS-/53)8815 (12-/WS-/53)8840 (12-/WS-/53)8846 (12-/WS-/53)8873 (12-/WS-/53)8876 (12-/WS-/53)8877

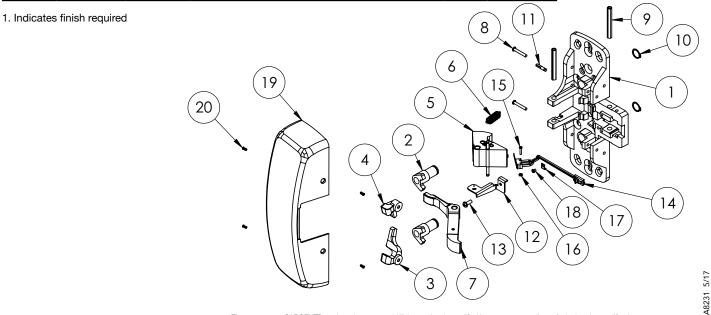
(12-/WS-/53)8882 (12-/WS-/53)8888

(12-/WS-/53)8810 (12-/WS-/53)8813 (12-/WS-/53)8843 (12-/WS-/53)8844 (12-/WS-/53)8874 (12-/WS-/53)8875 (12-/WS-/53)8878 (12-/WS-/53)8881



Function	Assembly No.	Description	Sellable
12- All functions	00.4000	LHRB/RHRB	VEC
WS-12- All functions	68-4263	LHRB/RHRB	YES
12-53- All functions	00.0070	LHRB/RHRB	VE0.
WS-12-53- All functions	68-6076	LHRB/RHRB	YES

Item	Assy No.	Part No.	Description	Qty	Sellable
1		68-1378	Chassis Blank (12-)	1	No
2		98-0018	Outside Cylinder Hub	2	Yes
3		68-1366	Lift Lever (RH)	1	Yes
4		68-1367	Lift Lever (LH)	1	Yes
5		68-4414	Fire Rated Latchbolt (68-4263)	1	Yes
5		68-7418	12-53- Standard Latchbolt (68-6076)	1	Yes
6		98-0028	Latchbolt Spring	1	Yes
7		68-1137	Lift Arm	1	Yes
8		98-0011	Latchbolt Lever Pivot Pin	2	Yes
9	See chart above	01-4512	Spirol Pin	2	Yes
10	above	01-0005	Retaining Ring, Truarc 5100-43	2	Yes
11		01-0008	Groove Pin	1	No
12		68-1685	Switch Bracket (53- Only)	1	Yes
13		01-1482	#2-56 Ph Pn Hd Machine Screw (53- Only)	1	Yes
14		52-4545	Switch Assembly (53- Only)	1	Yes
15		01-9446	#1-72 X 11/32" Ph Fl Hd Machine Screw (53- Only)	1	Yes
16		01-0909	Hex Machine Screw Nut (53- Only)	1	Yes
17		52-0310	Cable Clamp (53- Only)	1	Yes
18		01-1482	Cr-Phms #2-56 X 1/8" (53- Only)	1	Yes
19		68-0406	Cover ¹	1	Yes
20	N1/A	68-3905	Cover Screw Pack (#8-32 X 5/16")1	1	Yes
Not	N/A	68-2143	Screw Pack	1	Yes
Shown		649	Strike Pack	1	Yes



The warranty on SARGENT® products becomes void if the product is modified in any way, regardless of whether the modification causes or contributes to any alleged defect. If a SARGENT product is modified it may no longer meet industry certification and

39

in whole or in part without the express written permission of Sargent Manufacturing Company is prohibited.

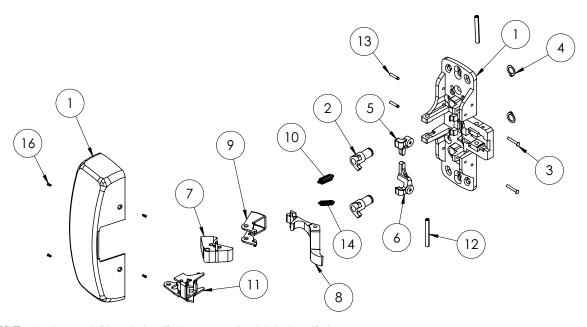
AL- AND GL- PREFIXES

8804 8806 8810 8813 8815 8840 8843 8844 8846 8875 8876 8877 8878 8881 8882 SARGENT ASSA ABLOY

Function	Assembly No.	Description	Sellable
AL- (All Functions Except 77,78,81, And 82)	00 4440	LHRB/RHRB	\/
GL- (All Functions)	68-4410	LHRB/RHRB	Yes

Item	Assembly No.	Part No.	Description	Qty	Sellable
1		68-1485	Chassis (Std)	1	No
2		98-0018	Outside Hub	2	Yes
3		98-0011	Latchbolt Lever Pin	2	Yes
4		01-0005	Retaining Ring, Truarc 5100-43	2	Yes
5		68-1366	Lift Lever (RH)	1	Yes
6		68-1367	Lift Lever (LH)	1	Yes
7	0	68-4415	Guarded Latchbolt	1	Yes
8	See chart above	68-1353	Lift Arm	1	Yes
9		68-1352	Guide	1	Yes
10		98-0028	Latchbolt Spring	1	Yes
11		68-4417	Guard Bracket Std	1	Yes
12		01-4512	Spirol Pin	2	Yes
13		01-0008	Groove Pin	2	No
14		68-1394	Guide Spring	1	Yes
15		68-1014	Cover ¹	1	Yes
16	N 1/A	68-3905	Cover Screw Pack ¹	1	Yes
Not	N/A	68-2143	Screw Pack	1	Yes
Shown		649	Strike Pack	1	Yes

^{1.} Indicates finish required



AL- AND GL- PREFIXES

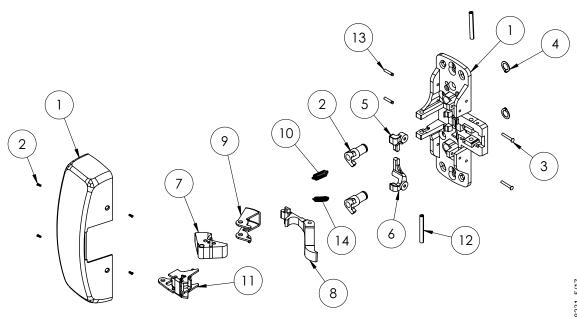
12-8804	12-8806	12-8810	12-8813
12-8815	12-8840	12-8843	12-8844
12-8846	12-8875	12-8876	12-8877
12-8878	12-8881	12-8882	



Function	Assembly No.	Description	Sellable
12-AL- (All Functions Except 77,78,81,82, And 88)	00 4411	LUDD/DUDD	V
12-GL- (All Functions)	68-4411	LHRB/RHRB	Yes

Item	Assembly No.	Part No.	Description	Qty	Sellable
1		68-1378	Chassis (12-)	1	No
2		98-0018	Outside Hub	2	Yes
3		98-0011	Latchbolt Lever Pin	2	Yes
4		01-0005	Retaining Ring, Truarc 5100-43	2	Yes
5		68-1366	Lift Lever (Rh)	1	Yes
6		68-1367	Lift Lever (Lh)	1	Yes
7	O a a de ante de a	68-4415	Guarded Latchbolt	1	Yes
8	See chart above	68-1353	Lift Arm	1	Yes
9		68-1352	Guide	1	Yes
10		98-0028	Latchbolt Spring	1	Yes
11		68-4417	Guard Bracket Std	1	No
12		01-4512	Spirol Pin	2	Yes
13		01-0008	Groove Pin	2	No
14		68-1394	Guide Spring	1	Yes
15		68-1014	Cover ¹	1	Yes
16	NI/A	68-3905	Cover Screw Pack ¹	1	Yes
Not	N/A	68-2143	Screw Pack	1	Yes
Shown		649	Strike Pack	1	Yes

^{1.} Indicates finish required

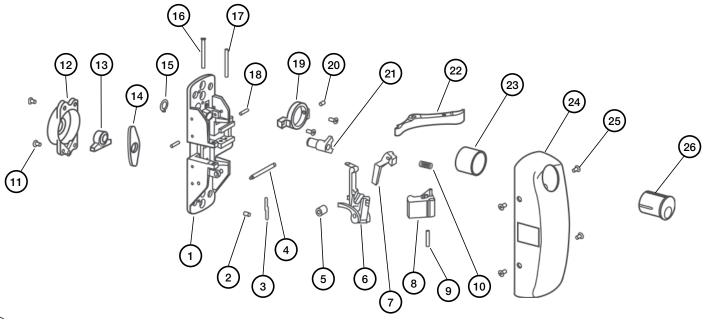


The warranty on SARGENT® products becomes void if the product is modified in any way, regardless of whether the modification causes or contributes to any alleged defect. If a SARGENT product is modified it may no longer neet industry certification and

Item	Part No.	Description Q		Sellable
1	68-0408	Chassis Assembly	1	No
2	01-0008	Groove Pin	1	No
3	97-0050	Spring Knob Return	1	Yes
4	68-0271	Pivot Pin Knob Lever	1	Yes
5	68-0273	Bushing Knob Lever	1	Yes
6	68-4236	Knob Lever Assy (LHRB)	1	Yes
6	68-4235	Knob Lever Assy (RHRB)	1	Yes
_	68-0237	Latchbolt Lever (LHRB) ²	1	Yes
7	68-0238	Latchbolt Lever (RHRB) ²	1	Yes
8	98-2034	Latchbolt Assy	1	Yes
9	97-0040	Bushing Latchbolt	1	Yes
10	98-0028	Spring Latchbolt	1	Yes
11	01-3384	Screw 8-32 x 5/16	4	Yes
12	68-0367	Knob Hub Cover	1	Yes
13	97-0042	Knob Hub	1	Yes
14	97-0043	Knob Hub Retainer	1	Yes

Item	Part No.	Description	Qty.	Sellable
15	01-0005	Retaining Ring	1	Yes
16	01-0013	Screw Latchbolt Pivot	1	Yes
17	01-4512	Pivot Pin Left Arm	1	Yes
18	98-0011	Pivot Pin Latchbolt Lever	1	Yes
19	98-0020	Inside Cylinder Retainer	1	Yes
20	01-1095	Set Screw #8-32 x 1/4 Cup Point	1	Yes
21	98-0018	Outside Cylinder Hub	1	Yes
22	68-0241	Lift Arm	1	Yes
23	98-0021	Blocking Ring ¹	1	Yes
0.4	68-0408	Cover (LHRB) ¹	4	V
24	68-0409	Cover (RHRB) ¹	1	Yes
25	68-3908	Cover Screw Pack 1		Yes
_	68-2143	Screw Pack	1	Yes
26	_	Cylinder ^{1,3}	1	Yes
_	649	Strike Pack ¹	1	Yes

- 1. Specify finish
- 2. Order opposite hand from door
- 3. Specify #44 cylinder by keying requirements

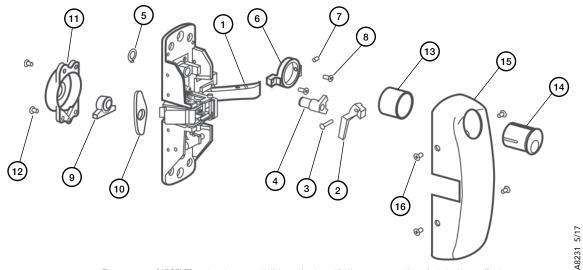




Function	Assembly No.	Description	Sellable
AL-/GL-8816	68-4075	LHRB	V
AL-/GL-8816	68-4076	RHRB	Yes

Item	Assembly No.	Part No.	Description	Qty	Sellable
1		68-1015	Chassis	1	No
2		68-0237	Latchbolt Lever (LHRB) ²	1	Yes
		68-0238	Latchbolt Lever (RHRB) ²	1	Yes
3		98-0011	Latchbolt Lever Pivot Pin	1	Yes
4		98-0018	Outside Cylinder Hub	1	Yes
5		01-0005	Retaining Ring	1	Yes
6	See chart above	98-0020	Inside Cylinder Retainer	1	Yes
7		01-1095	Cylinder Set Screw	1	Yes
8		01-1146	Machine Screw (8-32 x 5/16)	2	Yes
9		97-0042	Knob Hub	1	Yes
10		97-0043	Knob Hub Retainer	1	Yes
11		68-0367	Knob Hub Cover	1	Yes
12		01-3384	Machine Screw (8-32 x 3/8)	2	Yes
13		98-0021	Blocking Ring ¹	1	Yes
14		Ī	Cylinder ^{1,3}	1	Yes
4.5		68-1015	Cover (LHRB)1	1	Yes
15	N/A	68-1016	Cover (RHRB)1	1	Yes
16		68-3908	Cover Screw Pack ¹	1	Yes
Not		68-2143	Screw Pack	1	Yes
Shown		649	Strike Pack	1	Yes

- 1. Specify fi nish
- 2. Order opposite hand from door
- 3. Specify #44 cylinder by keying requirements

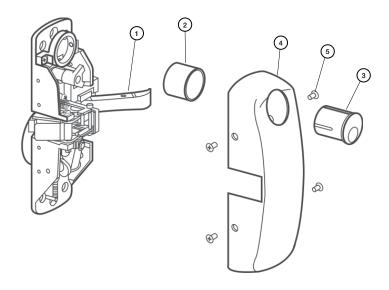




Function	Assembly No.	Description	Sellable
0010	68-4077	LHRB	V
8816	68-4078	RHRB	Yes

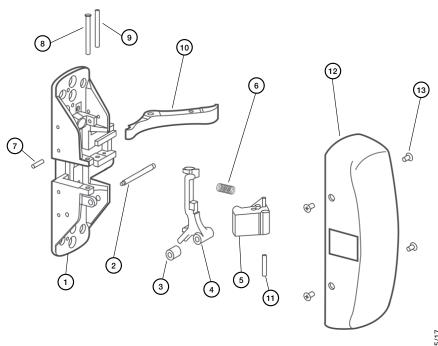
Item	Assembly No.	Part No.	Description	Qty	Sellable
	See chart above	68-4077	Chassis Assembly (LHRB)	1	Yes
l		68-4078	Chassis Assembly (RHRB)	1	Yes
2		98-0021	Blocking Ring ¹	1	Yes
3		ĺ	Cylinder ^{1,2}	1	Yes
	N/A	68-1015	Cover (LHRB) ¹	1	Yes
4	N/A	68-1016	Cover (RHRB) ¹	1	Yes
5		68-3908	Cover Screw Pack ¹	1	Yes
Not		68-2165	Screw Pack	1	Yes
Shown		649	Strike Pack	1	Yes

- 1. Specify finish
- 2. Specify #44 cylinder by keying requirements



Function	Assembly No.	Description	Sellable
0000	68-2106	LHRB	V
8828	68-2107	RHRB	Yes

Item	Assembly No.	Part No.	Description	Qty.	Sellable
		_	Chassis (LHRB)	1	No
1		_	Chassis (RHRB)	1	No
2		68-0271	Pivot Pin Thumb Lever	1	Yes
3		68-0273	Bushing Thumb Lever	1	Yes
4		68-0260	Thumb Piece Lever (LHRB)	1	Yes
4		68-0261	Thumb Piece Lever (RHRB)	1	Yes
5	See chart above	98-2034	Latchbolt Assy	1	Yes
6		98-0028	Spring Latchbolt	1	Yes
7		01-0008	Groove Pin	1	No
8		01-0013	Screw Latchbolt Pivot	1	Yes
9		01-4512	Pivot Pin Lift Arm	1	Yes
10		68-0241	Lift Arm	1	Yes
11		97-0040	Bushing Latchbolt	1	Yes
12		68-0406	Cover ¹	1	Yes
13		68-3908	Cover Screw Pack ¹	1	Yes
Not	N/A	68-2143	Screw Pack	1	Yes
Shown		649	Strike Pack	1	Yes

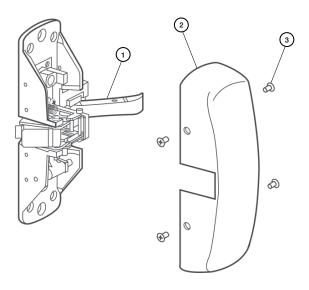


A8231 5/17



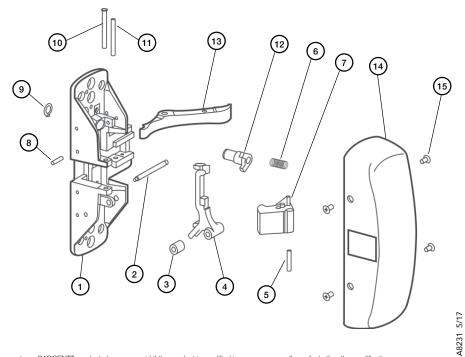
Function	Assembly No.	Description	Sellable
A1 C1	68-4080	LHRB	
AL- GL-	68-4081	RHRB	Vaa
10.01	68-4082	LHRB	Yes
12- GL-	68-4083	RHRB	

Item	Assembly No.	Part No.	Description	Qty	Sellable
		68-4080	Chassis Assembly STD LHRB	1	Yes
	Can about about	68-4081	Chassis Assembly STD RHRB	1	Yes
1	See chart above	68-4082	Chassis Assembly 12- LHRB	1	Yes
		68-4083	Chassis Assembly 12- RHRB	1	Yes
2		68-1014	Cover ¹	1	Yes
3		68-3908	Cover Screw Pack ¹	1	Yes
	N/A	68-2143	Screw Pack STD	1	Yes
Not Shown		68-2165	Screw Pack 12	1	Yes
		649	Strike Pack	1	Yes



Function	Assembly No.	Description	Sellable
8863	68-2109	LHRB	Yes
8863	68-2110	RHRB	Yes

Item	Assembly No.	Part No.	Description	Qty.	Sellable
		_	Chassis Assembly (LHRB)	1	No
1		-	Chassis Assembly (RHRB)	1	No
2		68-0271	Pivot Pin Thumb Lever	1	Yes
3		68-0273	Bushing Thumb Lever	1	Yes
		68-0260	Thumb Piece Lever LHRB	1	Yes
4		68-0261	Thumb Piece Lever RHRB	1	No
5		97-0040	Bushing Latchbolt	1	Yes
6	See chart above	98-0028	Spring Latchbolt	1	Yes
7		98-2034	Latchbolt Assy	1	Yes
8		01-0008	Groove Pin	1	No
9		01-0005	Retaining Ring	1	Yes
10		01-0013	Screw Latchbolt Pivot	1	Yes
11		01-4512	Pivot Pin Lift Arm	1	Yes
12		98-0018	Outside Cylinder Hub	1	Yes
13		68-0241	Lift Arm	1	Yes
14		68-0406	Cover ¹	1	No
15	N1/A	68-3908	Cover Screw Pack ¹	1	Yes
Not	N/A	68-2143	Screw Pack	1	Yes
Shown		649	Strike Pack	1	Yes



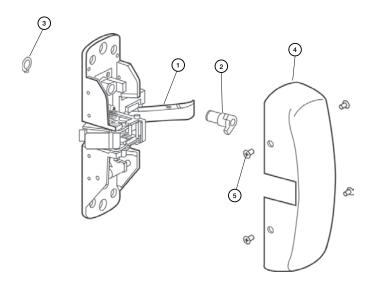
The warranty on SARGENT® products becomes void if the product is modified in any way, regardless of whether the modification causes or contributes to any alleged defect. If a SARGENT product is modified it may no longer meet industry certification and quality control standards applicable to the original product and is no longer a genuine SARGENT product.



Function	Assembly No.	Description	Sellable
AL-/GL-8863	68-4097	LHRB	Vos
AL-/GL-8863	68-4098	RHRB	Yes

Item	Assembly No.	Part No.	Description	Qty	Sellable
1			Chassis	1	No
2	See chart above	98-0018	Outside Cylinder Hub	1	Yes
3		01-0005	Retaining Ring	1	Yes
4		68-1014	Cover ¹	1	Yes
5	N1/A	68-3908	Cover Screw Pack ¹	1	Yes
Not	N/A	68-2143	Screw Pack	1	Yes
Shown			Strike Pack	1	Yes

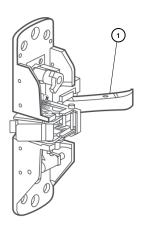
^{1.} Specify finish

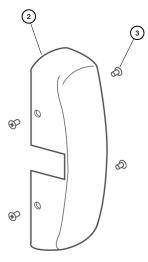




Function	Assembly No.	Description	Sellable
AL-/GL-8863	68-4099	LHRB	V
AL-/GL-8863	68-4100	RHRB	Yes

Item	Assembly No.	Part No.	Description	Qty	Sellable
_	4 Occading to the con-		Chassis Assembly (LHRB)	1	Yes
'	See chart above	68-4100	Chassis Assembly (RHRB)	1	Yes
2		68-1014	Cover ¹	1	Yes
3	N1/A	68-3908	Cover Screw Pack ¹	1	Yes
Not	N/A	68-2165	Screw Pack	1	Yes
Shown		649	Strike Pack	1	Yes

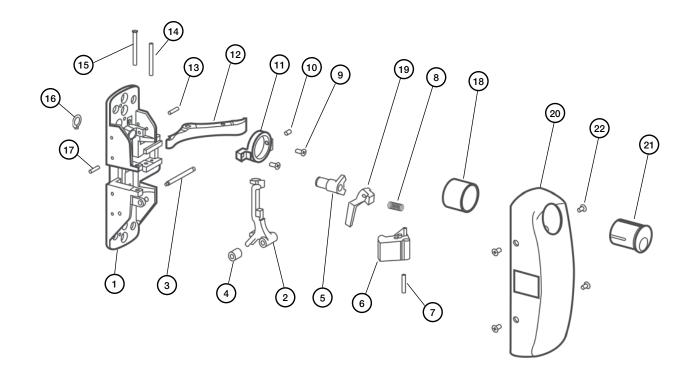




Item	Part No.	Description	Qty.	Sellable
1	-	Chassis Assembly	1	No
0	68-0260	Thumb Piece Lever LHRB	1	Yes
2	68-0261	Thumb Piece Lever RHRB	1	Yes
3	68-0271	Pivot Pin	1	Yes
4	68-0273	Bushing	1	Yes
5	98-0018	Outside Cylinder Hub	1	Yes
6	98-2034	Latchbolt	1	Yes
7	97-0040	Bushing, Latchbolt	1	Yes
8	97-0028	Spring, Latchbolt	1	Yes
9	01-3384	Screw #8-32 x 5/16	2	Yes
10	01-1095	Set Screw	1	Yes
11	98-0020	Inside Cylinder Retainer	1	Yes
12	68-0241	Lift Arm	1	Yes
13	98-0011	Pivot Pin (Lift Lever)	1	Yes

Item	Part No.	Description	Qty.	Sellable
14	01-4512	Pivot Pin (Lift Arm)	1	Yes
15	01-0013	Latchbolt Screw	1	Yes
16	01-0005	Retaining Ring	1	Yes
17	01-0008	Groove Pin	1	No
18	98-0021	Blocking Ring ¹	1	Yes
40	68-0237	Lift Lever LHRB	1	Yes
19	68-0238	Lift Lever RHRB	1	Yes
-00	68-0408	Cover ¹	1	Yes
20	68-0409	Cover ¹	1	Yes
21	-	Inside Cylinder ^{1,2}	1	Yes
22	68-3908	Cover Screw Pack1	1	Yes
Not	68-2143	Screw Pack	1	Yes
Shown	649	Strike Pack ¹	1	Yes

- 1. Specify finish
- 2. Specify #44 cylinder by keying requirements

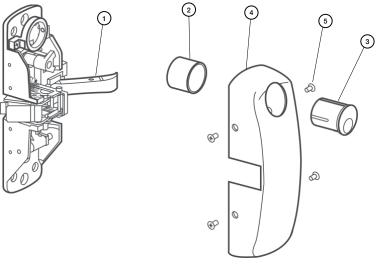




Function	Assembly No.	Description	Sellable
AL-/GL/12-8866	68-4104	LHRB	V
AL-/GL/12-8866	68-4105	RHRB	Yes

Item	Assembly No.	Part No.	Description	Qty.	Sellable
	On about also	_	Chassis Assembly (LHRB)	1	Yes
_ '	1 See chart above		Chassis Assembly (RHRB)	1	Yes
2		98-0021	Blocking Ring ¹	1	Yes
3		68-4411	Cylinder ^{1,2}	1	Yes
4		68-1015	Cover (LHRB) ¹	1	Yes
4	N/A	68-1016	Cover (RHRB) ¹	1	Yes
5		68-3908	Cover Screw Pack ¹	1	Yes
Not		68-2165	Screw Pack	1	Yes
Shown		649	Strike Pack	1	Yes

- 1. Specify finish
- 2. Specify #44 cylinder by keying requirements

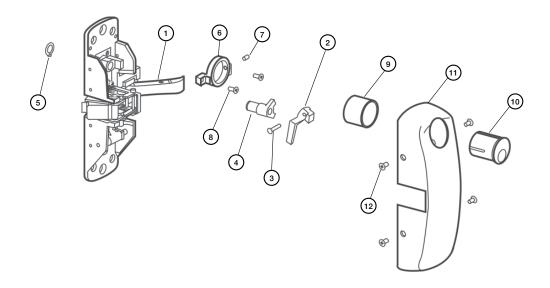


A8231 5/17

Function	Assembly No.	Description	Sellable
AL-/GL-8866	68-A102	LHRB	V
AL-/GL-8866	68-A103	RHRB	Yes

Item	Assembly No.	Part No.	Description	Qty	Sellable
1		-	Chassis Assembly	1	No
		68-0237	Latchbolt Lever (LHRB) ²	1	Yes
2		68-0238	Latchbolt Lever (RHRB) ²	1	Yes
3		98-0011	Latchbolt Lever Pivot Pin	1	Yes
4	See chart above	98-0018	Outside Cylinder Hub	1	Yes
5		01-0005	Retaining Ring	1	Yes
6		98-0020	Inside Cylinder Retainer	1	Yes
7		01-1095	Cylinder Set Screw	1	Yes
8		01-1146	Machine Screw (8-32 x 5/16)	2	Yes
9		98-0021	Blocking Ring *	1	Yes
10		-	Cylinder ^{1,3}	1	Yes
44		68-1015	Cover (LHRB) ¹	1	Yes
11	N/A	68-1016	Cover (RHRB) ¹	1	Yes
12		68-3908	Cover Screw Pack ¹	1	Yes
Not		68-2143	Screw Pack	1	Yes
Shown		649	Strike Pack	1	Yes

- 1. Specify finish
- 2. Order opposite hand from door
- 3. Specify #44 cylinder by keying requirements



 (12-)8904
 (12-)8910
 (12-)8913

 (12-)8915
 (12-)8928
 (12-)8943

 (12-)8944
 (12-)8963
 (12-)8970

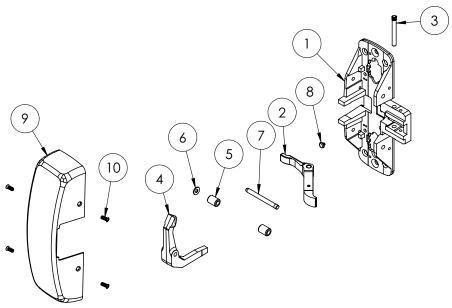
 (12-)8971
 (12-)8975
 (12-)8976



Function	Assembly No.	Description	Sellable
(10) (All Franchisms Franch 10 9 00)	68-2172	LHRB	Yes
(12-) (All Functions Except 16 & 66)	68-2173	RHRB	Yes

Item	Assembly No.	Part No.	Description	Qty	Sellable
1		68-0339	Chassis	1	No
2		68-1137	Lift Arm	1	Yes
3	See chart above	68-0239	Pivot Pin	1	Yes
4		68-0337	Left Hand Lift Lever	1	Yes
4		68-0338	Right Hand Lift Lever	1	Yes
5		68-0273	Bushing	2	Yes
6		01-9370	Washer	1	Yes
7		68-0271	Pivot Pin (63 Function)	1	Yes
8		68-1294	Stop Pin	1	No
9		68-0407	Cover ¹	1	Yes
10		68-3905	Cover Screw Pack ¹	1	Yes
		68-2172 (LHRB)	000 Oction Martine Assessed 122	1	Yes
	N1/A	68-2173 (RHRB)	900 Series Mortise Assembly ^{1,2,3}	1	Yes
Not	N/A	68-2143	Screw Pack Standard	1	Yes
Shown		68-2165	Screw Pack (12-)	1	Yes
		C908	Strike Pack LHRB 1 3/4" (C908)1,3	1	Yes
		C908	Strike Pack RHRB 1 3/4" (C908)1,3	1	Yes

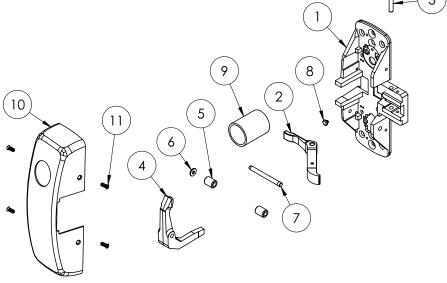
- 1. Specify finish
- 2. Specify function
- 3. Specify hand



Function	Assembly No.	Description	Sellable
(10.)	68-2213	LHRB	Yes
(12-)	68-2214	RHRB	Yes

Item	Part No.	Description	Qty	Sellable
, [68-0341	Chassis RHRB	1	No
1	68-0342	Chassis LHRB	1	No
2	68-1137	Lift Arm	1	Yes
3	68-0239	Pivot Pin	1	Yes
, [68-0337	Left Hand Lift Lever	1	Yes
4	68-0338	Right Hand Lift Lever	1	Yes
5	68-0273	Bushing	2	Yes
6	01-9370	Washer	1	Yes
7	68-0271	Pivot Pin (63 Function)	1	Yes
8	68-1294	Stop Pin	1	No
9	99-0007	Cylinder Blocking Ring ¹	1	Yes
	13-0085	Locking Tail	1	Yes
Not	13-0080	Cylinder Barrel Retainer	1	Yes
Shown	_	Cylinder Assembly ²	1	Yes
	13-0074	Connecting Screw	2	Yes
40	68-0410	Cover LHRB ¹	1	Yes
10	68-0411	Cover RHRB ¹	1	Yes
11	68-3905	Cover Screw Pack ¹	1	Yes
	916	Mortise Assy 16 Funtion ^{1,3}	1	Yes
Γ	966	Mortise Assy 66 Function ^{1,3}	1	Yes
Not	68-2143	Screw Pack Standard	1	Yes
Shown	68-2165	Screw Pack (12-)	1	Yes
Γ	C908	Strike Pack LHRB (C908) ³	1	Yes
Γ	C908	Strike Pack RHRB (C908)3	1	Yes

- 1. Specify finish
- 2. Specify function
- 3. Specify hand



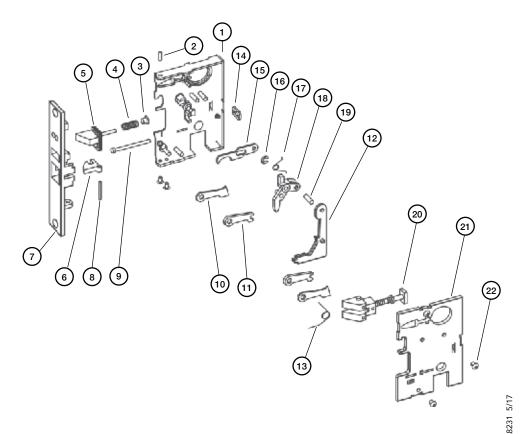
The warranty on SARGENT® products becomes void if the product is modified in any way, regardless of whether the modification causes or contributes to any alleged defect. If a SARGENT product is modified it may no longer meet industry certification and quality control standards applicable to the original product and is no longer a genuine SARGENT product.

A8231 5/17

Item	Part No.	Description	Qty.	Sellable
1	99-2351	Case Assy	1	No
2	01-0273	Roll Pin	1	Yes
3	99-0072	Guard Bolt Eyelet	1	Yes
4	99-0057	Guard Bolt Spring	1	Yes
_	99-0279	Guard Bolt Assy LHRB	1	
5	99-0280	Guard Bolt Assy RHRB	1	Yes
6	99-0075	Anti-Friction Latchbolt	1	Yes
7	99-0216	Front RHRB ¹	1	No
_ ′	99-0217	Front LHRB ¹	1	No
8	99-0098	Pivot Pin Anti-Friction Latchbolt	1	Yes
9	99-0078	Cylinder Set Screw	1	Yes
10	99-0076	Slide Spacer	2	Yes

Item	Part No.	Description	Qty.	Sellable
11	99-0058	Slide Guide	2	Yes
12	99-2059	Lever Slide Assembly	1	Yes
13	99-0061	Spring Thumbpiece Lever	1	No
14	99-0236	Cylinder Screw Support	1	Yes
15	99-0060	Guard Bolt Lever	1	Yes
16	01-0098	Retaining Ring	1	Yes
17	99-0063	Spring Guard Bolt Lver	1	Yes
18	99-2389	Latchbolt Lever Assembly	1	Yes
19	99-0212	Pivot Pin Lever Slide	1	Yes
20	99-2247	Latchbolt Assembly	1	Yes
21	99-2361	Cap Assembly	1	No
22	01-1142	Case Screw #8-32 x 1/4	5	No

Note: Items 5 and 15 to be sold as a set only.



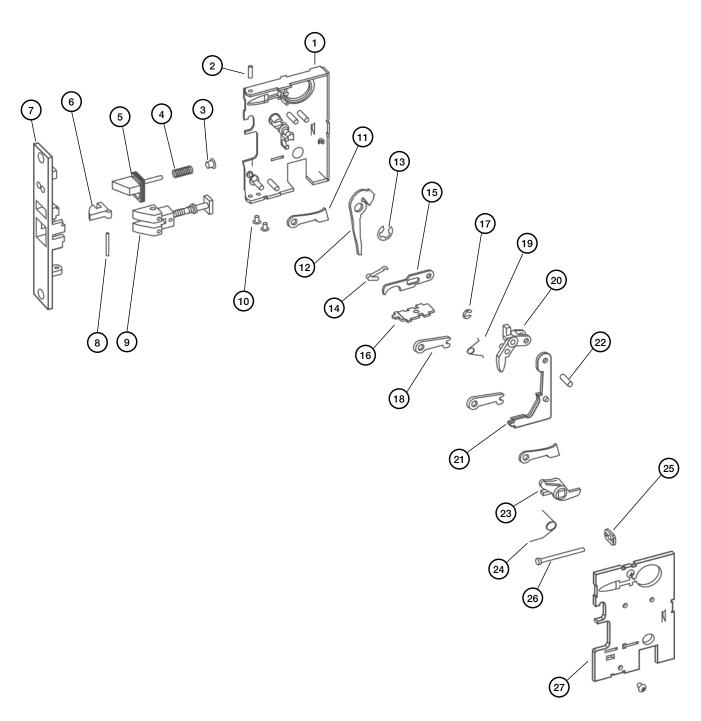


Item	Part No.	Description	Qty.	Sellable
1	99-2351	Case Assy	1	No
2	01-0273	Roll Pin	1	Yes
3	99-0072	Guard Bolt Eyelet	1	Yes
4	99-0057	Guard Bolt Spring	1	Yes
_	99-0279	Guard Bolt Assy LHRB	1	Yes
5	99-0280	Guard Bolt Assy RHRB	1	Yes
6	99-0075	Anti-Friction Latchbolt	1	Yes
7	99-0216	Front RHRB ¹	1	No
7	99-0217	Front LHRB ¹	1	No
8	99-0098	Pivot Pin Anti-Friction Latchbolt	1	Yes
9	99-2247	Latchbolt Assembly	1	Yes
10	01-1142	Case Screw #8-32 x 1/4	5	Yes
11	99-0076	Slide Spacer	2	Yes
12	99-0208	Locking Lever	1	Yes
13	01-0074	Retaining Ring	1	Yes
14	77-1165	Spring Stop Works	2	Yes
15	99-0060	Guard Bolt Lever	1	Yes
16	77-1040	Button Tail Stop Works	1	No
17	01-0098	Retaining Ring	1	Yes
18	99-0058	Slide Guide	2	Yes
19	99-0063	Spring Guard Bolt Lever	1	Yes
20	99-2385	Latchbolt Lever Assembly	1	Yes
21	99-2059	Lever Slide Assembly	1	Yes
22	99-0212	Pivot Pin Lever Slide	1	Yes
23	99-0206	Knob Hub	1	Yes
24	99-0061	Spring Thumbpiece Lever	1	Yes
25	99-0236	Cylinder Screw Support	1	Yes
26	99-0078	Cylinder Set Screw	1	Yes
27	99-2361	Cap Assembly	1	No

Notes:

- Items 5 and 15 to be sold as a set only.
- For 8313 x ET or 8913 x ET, use 915 Mortise Assembly.





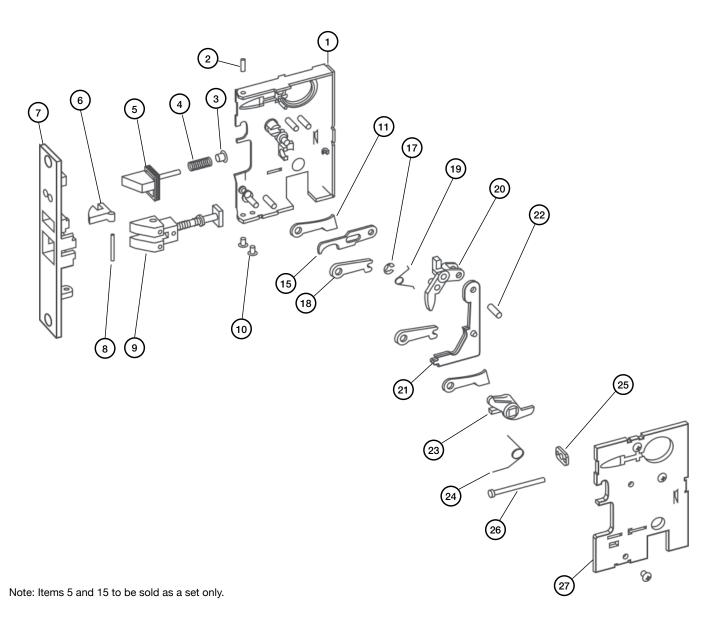


Item	Part No.	Description	Qty.	Sellable
1	99-2351	Case Assy	1	No
2	01-0273	Roll Pin	1	Yes
3	99-0072	Guard Bolt Eyelet	1	Yes
4	99-0057	Guard Bolt Spring	1	Yes
5	99-0279	Guard Bolt Assy LHRB	1	Yes
5	99-0280	Guard Bolt Assy RHRB	1	Yes
6	99-0075	Anti-Friction Latchbolt	1	Yes
7	99-0216	Front RHRB ¹	1	No
/	99-0217	Front LHRB ¹	1	No
8	99-0098	Pivot Pin Anti-Friction Latchbolt	1	Yes
9	99-2247	Latchbolt Assembly	1	Yes
10	01-1142	Case Screw #8-32 x 1/4	5	Yes
11	99-0076	Slide Spacer	2	Yes
15	99-0060	Guard Bolt Lever	1	Yes
17	01-0098	Retaining Ring	1	Yes
18	99-0058	Slide Guide	2	Yes
19	99-0063	Spring Guard Bolt Lever	1	Yes
20	99-2385	Latchbolt Lever Assembly	1	Yes
21	99-2059	Lever Slide Assembly	1	Yes
22	99-0212	Pivot Pin Lever Slide	1	Yes
23	99-0206	Knob Hub	1	Yes
24	99-0061	Spring Thumbpiece Lever	1	Yes
25	99-0236	Cylinder Screw Support	1	Yes
26	99-0078	Cylinder Set Screw	1	Yes
27	99-2361	Cap Assembly	1	No
-	68-2597	Bridge Rectifier Pack ²	1	Yes

^{1.} Specify finish

^{2.} Use with 975 and 976 only



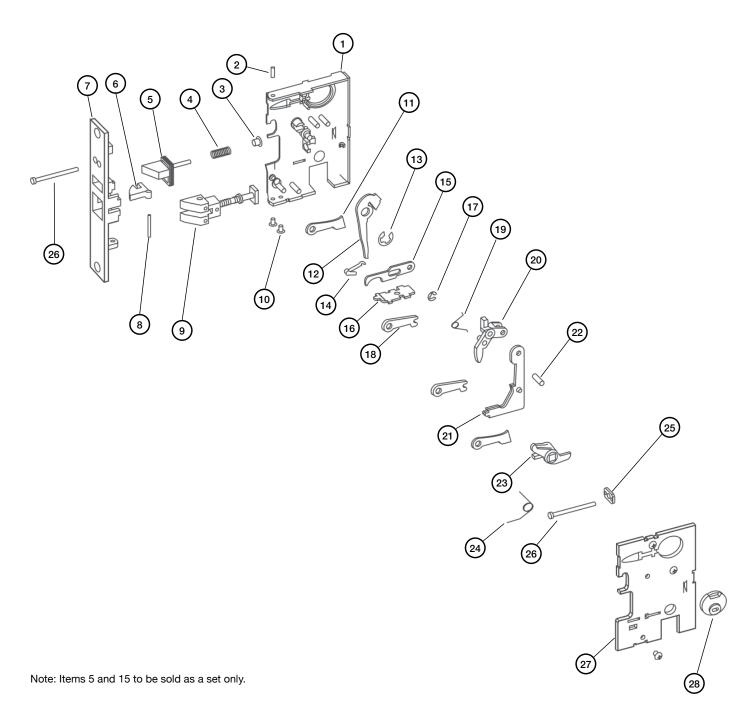




Item	Part No.	Description	Qty.	Sellable
	99-2352	Case Assy LHRB		
1	99-2351	Case Assy RHRB	j 1	No
2	01-0273	Roll Pin	1	Yes
3	99-0072	Guard Bolt Eyelet	1	Yes
4	99-0057	Guard Bolt Spring	1	Yes
_	99-0279	Guard Bolt Assy LHRB	1	Yes
5	99-0280	Guard Bolt Assy RHRB	1	Yes
6	99-0075	Anti-Friction Latchbolt	1	Yes
	99-0226	Front LHRB ¹	1	No
7	99-0227	Front RHRB ¹	1	No
8	99-0098	Pivot Pin Anti-Friction Latchbolt	1	Yes
9	99-2247	Latchbolt Assembly	1	Yes
10	01-1142	Case Screw #8-32 x 1/4	5	Yes
11	99-0076	Slide Spacer	2	Yes
12	99-0208	Locking Lever	1	Yes
13	01-0074	Retaining Ring	1	Yes
14	77-1165	Spring Stop Works	2	Yes
15	99-0060	Guard Bolt Lever	1	Yes
16	77-1040	Button Tail Stop Works	1	No
17	01-0098	Retaining Ring	1	Yes
18	99-0058	Slide Guide	2	Yes
19	99-0063	Spring Guard Bolt Lever	1	Yes
00	99-2387	Latchbolt Lever Assembly LHRB	1	Yes
20	99-2388	Latchbolt Lever Assembly RHRB	1	Yes
21	99-2059	Lever Slide Assembly	1	Yes
22	99-0212	Pivot Pin Lever Slide	1	Yes
23	99-0206	Knob Hub	1	Yes
24	99-0061	Spring Thumbpiece Lever	1	Yes
25	99-0236	Cylinder Screw Support	1	Yes
26	99-0078	Cylinder Set Screw	2	Yes
07	99-2361	Cap Assembly LHRB	1	No
27	99-2362	Cap Assembly RHRB	1	No
28	13-2162	Cylinder Attachment	1	Yes

Note: Items 5 and 15 to be sold as a set only.



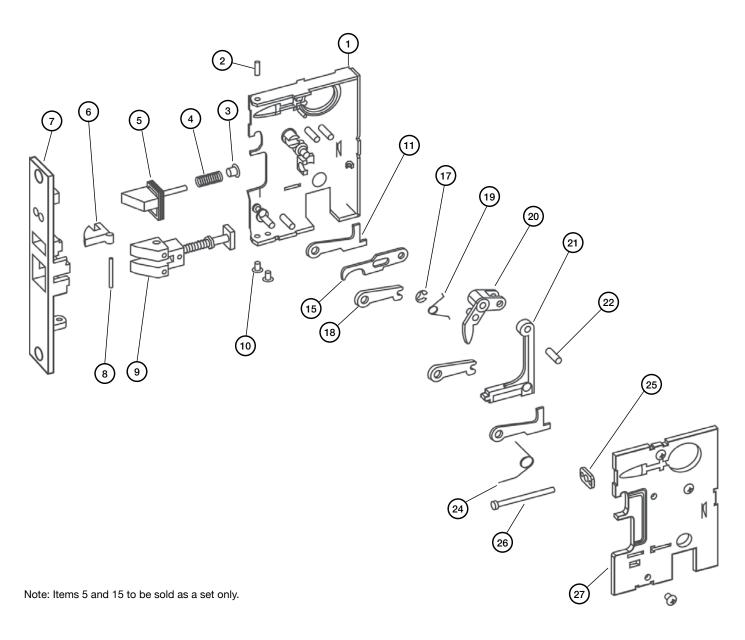




Item	Part No.	Description	Qty.	Sellable
1	99-2351	Case Assy	1	No
2	01-0273	Roll Pin	1	Yes
3	99-0072	Guard Bolt Eyelet	1	Yes
4	99-0057	Guard Bolt Spring	1	Yes
5	99-0279	Guard Bolt Assy LHRB	1	Yes
5	99-0280	Guard Bolt Assy RHRB	1	Yes
6	99-0075	Anti-Friction Latchbolt	1	Yes
_	99-0216	Front RHRB ¹	1	No
7	99-0217	Front LHRB ¹	1	No
8	99-0098	Pivot Pin Anti-Friction Latchbolt	1	Yes
9	99-2247	Latchbolt Assembly	1	Yes
10	01-1142	Case Screw #8-32 x 1/4	5	Yes
11	99-0088	Thumb Piece Lever	2	Yes
15	99-0060	Guard Bolt Lever	1	Yes
17	01-0098	Retaining Ring	1	Yes
18	99-0058	Slide Guide	2	Yes
19	99-0063	Spring Guard Bolt Lever	1	Yes
20	99-2385	Latchbolt Lever Assembly	1	Yes
21	99-2050	Lever Slide Assembly	1	Yes
22	99-0212	Pivot Pin Lever Slide	1	Yes
24	99-0061	Spring Thumbpiece Lever	1	Yes
25	99-0236	Cylinder Screw Support	1	Yes
26	99-0078	Cylinder Set Screw	1	Yes
27	99-2361	Cap Assembly	1	No

Note: Items 5 and 15 to be sold as a set only.

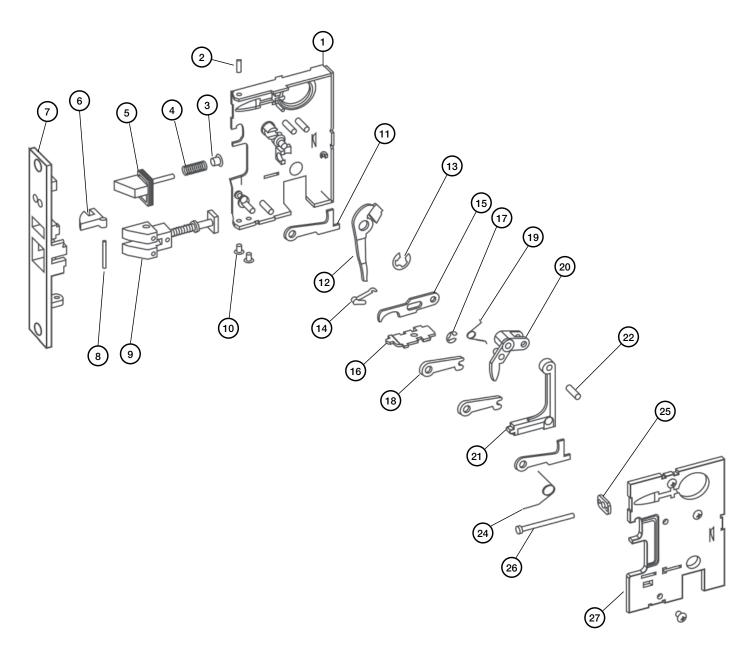






Item	Part No.	Description	Qty.	Sellable
_	99-2351	Case Assy RHRB	1	No
1	99-2352	Case Assy LHRB	1	No
2	01-0273	Roll Pin	1	Yes
3	99-0072	Guard Bolt Eyelet	1	Yes
4	99-0057	Guard Bolt Spring	1	Yes
-	99-0279	Guard Bolt Assy LHRB	1	Yes
5	99-0280	Guard Bolt Assy RHRB	1	Yes
6	99-0075	Anti-Friction Latchbolt	1	Yes
7	99-0216	Front RHRB ¹	1	No
7	99-0217	Front LHRB ¹	1	No
8	99-0098	Pivot Pin Anti-Friction Latchbolt	1	Yes
9	99-2247	Latchbolt Assembly	1	Yes
10	01-1142	Case Screw #8-32 x 1/4	5	Yes
11	99-0088	Thumb Piece Lever	2	Yes
12	99-0208	Locking Lever	1	Yes
13	01-0074	Retaining Ring	1	Yes
14	77-1165	Spring Stop Works	2	Yes
15	99-0060	Guard Bolt Lever	1	Yes
16	77-1040	Button Tail Stop Works	1	No
17	01-0098	Retaining Ring	1	Yes
18	99-0058	Slide Guide	2	Yes
19	99-0063	Spring Guard Bolt Lever	1	Yes
20	99-2385	Latchbolt Lever Assembly	1	Yes
21	99-2050	Lever Slide Assembly	1	Yes
22	99-0212	Pivot Pin Lever Slide	1	Yes
24	99-0061	Spring Thumbpiece Lever	1	Yes
25	99-0236	Cylinder Screw Support	1	Yes
26	99-0078	Cylinder Set Screw	1	Yes
27	99-2361	Cap Assembly	1	No

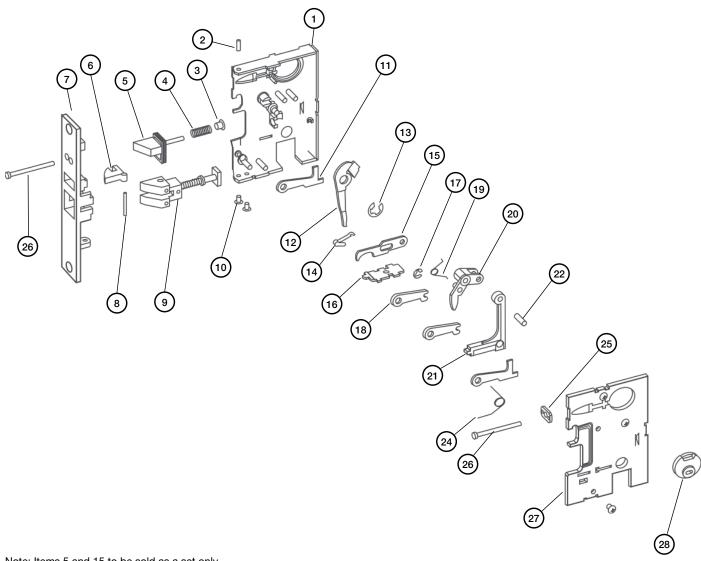






Item	Part No.	Description	Qty.	Sellable
	99-2352	Case Assy LHRB	1	No
1	99-2351	Case Assy RHRB	1	No
2	01-0273	Roll Pin	1	Yes
3	99-0072	Guard Bolt Eyelet	1	Yes
4	99-0057	Guard Bolt Spring	1	Yes
_	99-0279	Guard Bolt Assy LHRB	1	Yes
5	99-0280	Guard Bolt Assy RHRB	1	Yes
6	99-0075	Anti-Friction Latchbolt	1	Yes
_	99-0216	Front RHRB ¹	1	No
7	99-0217	Front LHRB ¹	1	No
8	99-0098	Pivot Pin Anti-Friction Latchbolt	1	Yes
9	99-2247	Latchbolt Assembly	1	Yes
10	01-1142	Case Screw #8-32 x 1/4	5	Yes
11	99-0088	Thumb Piece Lever	2	Yes
12	99-0208	Locking Lever	1	Yes
13	01-0074	Retaining Ring	1	Yes
14	77-1165	Spring Stop Works	2	Yes
15	99-0060	Guard Bolt Lever	1	Yes
16	77-1040	Button Tail Stop Works	1	No
17	01-0098	Retaining Ring	1	Yes
18	99-0058	Slide Guide	2	Yes
19	99-0063	Spring Guard Bolt Lever	1	Yes
00	99-2387	Latchbolt Lever Assembly LHRB	1	Yes
20	99-2388	Latchbolt Lever Assembly RHRB	1	Yes
21	99-2050	Lever Slide Assembly	1	Yes
22	99-0212	Pivot Pin Lever Slide	1	Yes
24	99-0061	Spring Thumbpiece Lever	1	Yes
25	99-0236	Cylinder Screw Support	1	Yes
26	99-0078	Cylinder Set Screw	1	Yes
0.7	99-2361	Cap Assembly LHRB	1	No
27	99-2362	Cap Assembly RHRB	1	No
28	13-2162	Cylinder Attachment	1	Yes







SARGENT Manufacturing Company 100 Sargent Drive New Haven, CT 06511 USA 800-727-5477 www.sargentlock.com ASSA ABLOY is the global leader in door opening solutions, dedicated to satisfying end-user needs for security, safety and convenience